

# BACHELOR OF DENTAL SURGERY PROGRAM COURSE OUTCOME

PROGRAM	COURSE	COURSE OUTCOME
First BDS		a. KNOWLEDGE AND UNDERSTANDING:
	Anatomical science	<ol> <li>Know the normal disposition of the structures in the body while clinical procedures.</li> <li>Know the anatomical basis of disease and injury.</li> <li>Know the microscopic structure of the various tissues, a prerequisite for understanding the disease process.</li> <li>Know the nervous system to locate the site of lesion according to the sensory and or the motor deficits encountered.</li> <li>Have an idea about the basis of the abnormal development, critical stages of development, effects of teratogens, genetic mutations and environmental hazards.</li> <li>Know the sectional anatomy of the head and neck and brain to read the features in the Radiographs and the picture taken by modern technique.</li> <li>Know the anatomy of cardiopulmonary resuscitation</li> </ol> SKILLS: <ol> <li>To locate various structure of the body and to mark the topography of the living anatomy.</li> <li>To identify various tissues under microscope.</li> <li>To identify the features in radiography and modern imaging techniques.</li> <li>To detect various congenital abnormalities.</li> </ol> ATTITUDE: <ol> <li>Willingness to apply the current knowledge of dentistry in the best interest of the patient and community 2. Seek to improve awareness and provide possible solutions for oral health problems and needs throughout the community</li> </ol>
	I	1



First BDS	Physiology	a. KNOWLEDGE AND UNDERSTANDING
		1. Explain the normal functioning of all the organ
		systems and their interactions for well co-ordinated
		total body function.
		2. Assess the relative contribution of each organ
		system towards the maintenance of the milieu
		interior.
		3. List the physiological principles underlying the
		pathogenesis and treatment of disease
		b. SKILLS:
		At the end of the course, the student shall be able to
		1. Conduct experiments designed for the study of
		physiological phenomena.
		2. Interpret experimental and investigative data
		3. Distinguish between' normal and abnormal data
		derived as a result of tests which he/she has
		performed and observed in the laboratory.
		c. ATTITUDE:
		1. To develop the attitude to serve the rural
		community.
		d. INTEGRATION:
		1. At the end of the integrated teaching the student
		shall acquire an integrated knowledge of organ
		structure and function and its regulatory mechanisms.
First BDS		KNOWLEDGE AND UNDERSTANDING
		At the end of the course, the student should be able
		to:
	Biochemistry	1. describe the molecular and functional organization
		of a cell and list its subcellular components;
		2. delineate structure, function and inter-relationships



of biomolecules and consequences of deviation from normal;
3. summarize the fundamental aspects of enzymology
and clinical application wherein regulation of
enzymatic activity is altered;
4. describe digestion and assimilation of nutrients and
consequences of malnutrition;
5. integrate the various aspects of metabolism and
their regulatory pathways;
6. explain the biochemical basis of inherited disorders
with their associated sequel;
7. describe mechanisms involved in maintenance of
body fluid and pH homeostasis;
8. outline the molecular mechanisms of gene
expression and regulation, the principles of genetic
engineering and their application in dentistry
9. Summarize the molecular concepts of body defense
and their application in dentistry
10. Outline the biochemical basis of environmental
health hazards, biochemical basis of cancer and
carcinogenesis
11. Explain the principles of various conventional and
specialized laboratory investigations and
instrumentation analysis and interpretation of a given
data relevant to dentistry
12. Suggest experiments to support theoretical
concepts and clinical diagnosis.
SKILLS:
At the end of the course, the student should be able to :
1. Make use of conventional techniques/instruments to
perform biochemical analysis relevant to clinical
screening and diagnosis.
2. Analyze and interpret investigative data;
3. Demonstrate the skills of solving scientific and clinical
problems and decision making in dentistry.



		ATTITUDE: 1. At the end of the course, the student should be able to understand the biochemical basis of the health and diseases. INTEGRATION: 1. The knowledge acquired in biochemistry should help the students to integrate molecular events with structure and function of the human body
First BDS	Dental	KNOWLEDGE AND UNDERSTANDING:
	Anatomy,	1. To acquire an understanding of how cells, tissues, and
	Embryology	organs develop and function in order to gain a clear
	And Oral Histology	perspective of these structures as a basis for
		understanding oral biology/ecology.
		2. To develop a comprehension of the principles of
		embryogenesis and human development with emphasis on
		the face and structures of the oral cavity.
		3. To understand, comprehend, describe, compare, and
		illustrate the histologic characteristics of oral tissues in
		health and diseased states.
		4. To develop a professional vocabulary of terminology
		related to the head and neck, the oral complex, and the
		teeth so as to apply in clinical scenario
		5. To identify, locate, and relate the gross anatomical
		structures of the head and neck to include various teeth,
		the bones of the skull, musculature, major nerves, glands
		and the circulatory and lymphatic systems.
		6. To identify the histologic and anatomic features of the
		extra-oral and intraoral structures.
		7. To compare and contrast the human dentition in
		relationship to location, function, and morphology
		8. To identify, comprehend, describe the sequence and
		eruption patterns of primary and permanent teeth and
		their implications on future oral and overall health
		9. To understand the oral physiology, unique biochemical
		basis behind of oral musculature, glands and movements



		10. To be able to clinically apply and incorporate knowledge
		of tooth morphology, dental occlusion, head and neck
		anatomy, histology, and embryology into patient
		assessment, preventive management, treatment planning,
		and patient education in future
		SKILLS:
		1. Able to carve and reproduce the morphology of human
		permanent teeth in wax blocks
		2. Able to identify different oral hard tissues in clinical
		situations
		3. Able to differentiate normal from abnormal and diseased
		states
		4. Able to identify various types of human teeth based on
		their morphology
		5. Able to appreciate the influence of age, gender and race on
		oral and para-oral structures
		6. Able to locate the different areas/surfaces of the teeth
		7. Able to understand the implications of the disease process
		and ageing on normal oral structures
		8. Able to appreciate the eruption and shedding pattern of
		human teeth
		9. Able to appreciate and integrate the concept of occlusion,
		range of human jaw movements in preclinical and clinical
		situations
		10. Able to use effectively the terminologies and anatomical
		terms for clinical and patient communications
		Competencies specific to the subject
		1. To gain knowledge about the microscopic configuration of
		normal histological structure of both soft and hard tissues.
Second Year	General	a. KNOWLEDGE AND UNDERSTANDING:
BDS	Pathology	1. To demonstrate and analyze pathological changes at
		macroscopic and microscopic levels and explain their
		observations in terms of disease processes.
		2. To integrate knowledge from the basic sciences, clinical
		medicine and dentistry in the study of Pathology.
		3. To demonstrate understanding of the capabilities and



		limitations of morphological pathology in its contribution to
		medicine, dentistry and biological research.
		4. To demonstrate ability to consult resource materials
		outside lectures, laboratory and tutorial classes.
		b. SKILLS:
		1. A dental graduate should be able to identify the abnormal
		diseases like tumor, non tumours and also to arrive what are
		the investigations needed for the diagnosis of the diseases.
		2. Carry out certain investigations and ability to interpret lab
		findings.
		c.ATTITUDE:
		1. A dental student must be willing to apply the knowledge
		gained in pathology in the best interest of the patient and the community.
		2. Maintain a high standard of professional ethics In patient
		care and also in carrying out the diagnostic modalities.
		3. Willing to update knowledge in pathological conditions and
		diagnostic investigations from time to time.
		d. INTEGRATION
		The dental student must be able to integrate the pathological
		aspects with the diseases so that it helps to understand the
		disease nature and management of the disease.
Second Year	Microbiology	a. KNOWLEDGE AND UNDERSTANDING:
BDS		At the end of the Microbiology course the student is expected
		to
		1. Understand the basics of various branches of Microbiology
		and able to apply the knowledge relevantly.
		2. Apply the knowledge gained in related medical subjects like
		General Medicine and General Surgery and Dental subjects
		like Oral Pathology, Community Dentistry, Periodontics, Oral
		Surgery, Pedodontics, Conservative Dentistry and Oral
		Medicine in higher classes.
		3. Understand and practice various methods of Sterilization
		and disinfection in dental clinics.
		4. Have a sound understanding of various infectious diseases
		and lesions in the oral cavity.



		5. Awareness of Health care associated infections and their
		prevention in dental practice
		b. SKILLS
		1. Student should have acquired the skill to diagnose,
		differentiate various oral lesions.
		2. Should be able to select, collect and transport clinical
		specimens to the laboratory.
		3. Should be able to carry out proper aseptic procedures in
		the dental clinic.
		4. Interpretation of antimicrobial susceptibility tests and to
		make right choice of antibiotic based on spectrum of infection
		and ensure appropriate use to avoid antibiotic resistance.
		c. ATTITUDE:
		i. To apply knowledge in the interest of the individual patient
		and community.
		ii. Maintain high standards of professional ethics in patient
		care and in carrying out diagnostic tests.
		iii. To update knowledge from time to time with regard to
		diagnostics and immunoprophylaxis.
		d. INTEGRATION:
		1. At the end of integrated teaching the student shall acquire
		integrated knowledge from different disciplines which
		includes etiology, morphology, pathogenesis, clinical features,
		laboratory diagnosis, treatment, prevention and control of
		infectious diseases.
Second Year	General	a) KNOWLEDGE AND UNDERSTANDING:
BDS	Pharmacology	At the end of the course the student shall be able to
		<b>1.</b> Describe the pharmacokinetics and pharmacodynamics of
		essential and commonly used drugs in general and in
		dentistry in particular.
		2. List the indications, contraindications, interactions and
		adverse reactions of commonly used drugs with reason.
		3. Tailor the use of appropriate drugs in disease with
		consideration to its cost, efficacy, safety for individual and
		mass therapy needs.
		4. Indicate special care in prescribing common and essential




		drugs in special medical situations such as pregnancy,
		lactation, old age, renal, hepatic damage and immune
		compromised patients.
		5. Integrate the rational drug therapy in clinical
		pharmacology.
		6. Indicate the principles underlying the concepts of "Essential
		drugs
		b) SKILLS:
		At the end of the course student shall be able to:
		1. Prescribe drugs for common medical and dental ailments.
		2. Appreciate adverse reactions and drug interactions of
		commonly used drugs
		3. Observe experiments designed for study of effects of drugs.
		4. Critically evaluate drug formulations and be able to
		interpret the clinical pharmacology of marketed preparations
		commonly used in dentistry.
		c) ATTITUDE:
		1. To develop the attitude to serve the rural community
		d) INTEGRATION:
		1. Practical knowledge of use of drugs in clinical practice will
		be acquired through integrated teaching with clinical
		departments
Second Year	Dental	a. KNOWLEDGE AND UNDERSTANDING:
BDS	Materials	The graduate should acquire the following during the period
		of training
		Adequate knowledge of the scientific foundations on which
		dentistry is based and good understanding of various relevant
		scientific methods, principles of biological functions and
		should be able to evaluate and analyse
		scientifically various established facts and data.
		To understand the evolution and development of science of
		dental materials.
		To know about the manipulation technique of various
		restorative materials.
		b. SKILLS:
		A graduate should be able to demonstrate the following skills



		necessary for practice of dentistry. To develop skills in the management of various materials in dentistry. Students should know about the physical and chemical properties of the dental materials c. <b>ATTITUDE:</b> A graduate should develop during the training period the following attitudes. Willing to apply current knowledge of dentistry in the best interest of the patients and the community. Maintain a high standard of professional ethics and conduct and apply these in all aspects of professional life. Seek to improve awareness and provide possible solutions for oral health problems and needs throughout the community. Willingness to participate in the continuing education programmes to update knowledge and professional skills from time to time. To help and to participate in the implementation of National Health Programmes.
Second Year	Pre clinical	a. KNOWLEDGE AND UNDERSTANDING:
BDS	Dentistry	<ul> <li>a. NOWLEDGE AND UNDERSTANDING:</li> <li>The student should acquire adequate knowledge during this period of training. Knowledge of the scientific foundation of conservative dentistry and understanding of various treatment procedures carried out in conservative dentistry with emphasize on biological principal to be followed during these treatment procedures and to acquire knowledge of various instruments and materials used in restorative procedures .They should also be aware of various manipulative techniques of restorative material.</li> <li>b. SKILLS;</li> <li>The students should be able to demonstrate the following skills which are necessary for practice in conservative dentistry To develop skills in manipulation of various materials used in conservative dentistry. To develop skills in preparation of various cavities and to perform various restorative procedures.</li> <li>c. ATTITUDE;</li> <li>The student should be able to apply the current knowledge of</li> </ul>



		various materials used in dentistry in the interest of patients and the community in general. To be aware of recent developments in instruments and materials used in conservative dentistry and update his/her knowledge by attaining various continuing education programmes. Should be aware of both benefits and health hazards of various restorative materials used in conservative dentistry. Should maintain high standard of professional ethics and apply those in all aspects of professional life. d. <b>INTEGRATION:</b> The dental student must be able to identify the healthy and diseased state of the teeth, thereby enabling them to better understand the diseased state and to plan an ideal treatment protocol for the same.
Second Year BDS	Pre clinical Prosthodontics & Crown & Bridge	<ul> <li>a. KNOWLEDGE <ul> <li>i) Adequate knowledge of the scientific foundations on which dentistry is based and good understanding of various relevant scientific methods, principles of biological functions, ability to evaluate and analyse scientifically various established facts and deals.</li> <li>ii)Adequate knowledge of the development, structure and function of the teeth, mouth and jaws and associated tissues both in health and disease and their relationship and effect on general state of health and also bearing on physical and social wellbeing of the patient.</li> <li>iii) Adequate knowledge of clinical disciplines and methods which provide a coherent picture of anomalies, lesions and diseases of the teeth, mouth and jaws and preventive diagnostic and therapeutic aspects of dentistry.</li> <li>iv) Adequate clinical experience required for the general dental practice.</li> <li>v)Adequate knowledge of the constitution, biological functions and behaviour of persons in health and sickness as well as the influence of the natural and</li> </ul> </li> </ul>



social environment on the state of health in so far as it affect dentistry.

#### b. ATTITUDE

A graduate should develop during the training period the following attitudes.

1. Willingness to apply the current knowledge of dentistry in the best interest of the patient and community.

2. Maintain a high standard of professional ethics and conduct and apply these in all aspects of professional life.

3. Seek to improve awareness and provide possible solutions

for oral health problems and needs throughout the community.

4. Willingness to participate in the CPED programmes to update knowledge and professional skill time to time.5. Help and participate in the implementation of the national oral health policy.

### c. SKILLS

A graduate should be able to demonstrate the following skills necessary from practice in dentistry.

1. Diagnose and mange various common dental problems encountered in general dental practice keeping in mind the expectations and the right of the society to receive the best possible treatment available wherever possible.

2. Prevent and manage complications if encountered while carrying out various surgical and other procedures.

3. Carry out certain investigative procedures and ability to interpret laboratory findings.

4. Promote oral health and help prevent oral disease where possible.

5. Control pain and anxiety among the patients during dental treatment.

### d. INTEGRATION


1. Integrated knowledge about all the divisions in Prosthodontics (CD,RPD,FPD,IMPLANTS etc)



Third Year	General	a. KNOWLEDGE and UNDERSTANDING:
BDS	Medicine	At the end of the course the student shall be able to:
		1. Describe the etiology, pathogenesis, clinical signs and
		symptoms and complications of various disease processes
		2. Know of the various pre-requisite settings for the various
		diseases to occur including a knowledge of the various co-
		morbidities especially lifestyle diseases such as Hypertension, Diabetes Mellitus.
		3. Awareness of the oral manifestations of various systemic
		disorders
		4. Knowledge of the medical conditions requiring screening
		and evaluation prior to dental procedures
		5. To be aware of BLS steps in cases of medical emergencies
		while undergoing dental procedures
		b. SKILLS:
		At the end of the course the student shall be able to:
		1. Take a proper history from the patient
		2. Do a complete general physical examination including build
		and nourishment
		3. Assess the vitals-recording the details of Pulse, recording
		the BP, temperature, checking capillary blood glucose and
		oxygen saturation
		4. Look for cyanosis, clubbing, pallor, icterus, pedal edema,
		lymphadenopathy, rashes, ecchymosis
		5. Able to examine the CVS, RS, abdomen and the facial nerve
		6. Interpret the elicited signs and symptoms of various
		systemic disease processes
		7. Interpreting lab reports such as importance of CBC, RFT,
		ECG, BT, CT, PT, INRetc
		8. To be trained in simple procedures such as giving
		intramuscular, intravenous Injection as well as staring an
		IVline
		9. To be trained in basic life support
		10. Writing prescriptions
		c. ATTITUDE:
		1. Willingness to apply the current knowledge of dentistry in
		the best interest of the patient and community
ł		



		2. Seek to improve awareness and provide possible
		solutions for oral health problems and needs throughout
		the community
		d. INTEGRATION:
		1. From the integrated teaching of other clinical sciences, the
		student shall be able to describe the various signs and
		symptoms and interpret the clinical manifestation of disease
		processes. Horizontal integration can be done in common
		with basic science departments, and vertical integration can
		be done with clinical departments. For example,
		horizontal integration can be the interpretation of lab results
		with Biochemistry and biopsy reports with Pathology; and
		vertical integration can be the study of oropharyngeal
		pathology of along with ENT and oral surgical procedures with
		General surgery
Third Year	General	KNOWLEDGE AND UNDERSTANDING
BDS	Surgery	At the end of the third BDS in General surgery the
		undergraduate student is expected to
		1. Know the surgical anatomy , physiology and pathological
		basis of diseases of head and neck
		2. Know the basic surgical principles
		3. Know the common surgical conditions of Head & Neck
		4. Know eliciting History and to do Clinical examination and to
		arrive at a Provisional diagnosis
		5. Know about Radiological and blood investigations to arrive
		at adiagnosis
		SKILLS
		<b>1.</b> Know the interpretation of Radiological films of Head and
		Neck
		2. Know the Operative procedures, Post operative
		complications and Post operative management
		<b>3.</b> To differentiate between Benign and Malignant diseases of
		Head & Neck
		<b>4.</b> Know to perform minor surgical procedures such as
		Draining an Abscess and taking a Biopsy
		ATTITUDE



		<ol> <li>Willingness to apply the current knowledge of dentistry in the best interest of the patient and community</li> <li>Seek to improve awareness and provide possible solutions for oral health problems and needs throughout the community</li> <li>INTEGRATION         <ol> <li>By emphasizing on the relevant information and sound knowledge of Basic Science, to acquaint the student with various diseases, which may require surgical expertise and to train the student to analyse the history and be able to do a</li> </ol> </li> </ol>
		thorough clinical examination of the patient.
Third Year	Oral Pathology	a. KNOWLEDGE AND UNDERSTANDING:
BDS	and Oral Microbiology	<ol> <li>Adequate knowledge of the scientific foundations' on which dentistry is based and good understanding of various relevant scientific methods, principles of biological functions; ability to evaluate and analyse' scientifically various established facts and data.</li> <li>Adequate knowledge of the development, structure and function of the teeth, mouth and jaws and associated tissues both in health and disease and their relationship and effect on general state of health and also bearing On physicaland Social well-being of the patient.</li> <li>Adequate knowledge of clinical disciplines and methods which provide a coherent picture of anomalies, lesions and diseases of the teeth, mouth and jaws and preventive diagnostic and therapeutic aspects of dentistry.</li> <li>Adequate clinical experience required for general dental practice</li> <li>Adequate knowledge of the constitution, biological function and behavior of persons in health and sickness as well as the influence of the natural and social environment on the state of health in so far as it affect dentistry.</li> <li>SKILLS:</li> <li>A graduate should be able to demonstrate the following skills necessary for practice of dentistry.</li> <li>Diagnose and manage various common dental problems</li> </ol>



<ul> <li>encountered in general dental practice keeping in mind the expectations and the right of the society to receive the best possible treatment available wherever possible.</li> <li>2. Prevent and manage complications if encountered while carrying outvarious surgical and other procedures.</li> <li>3. Carry out certain investigative procedures and ability to interpret laboratory findings.</li> <li>4. Promote oral health and help prevent oral diseases where possible.</li> <li>5. Control pain and anxiety among the patients during dental treatment.</li> <li>c. ATTITUDE:</li> <li>1. Willingness to apply the current knowledge of dentistry in the best interest of the patient and community.</li> <li>2. Maintain a high standard of professional ethics and conduct and apply these in all aspects of professional life.</li> <li>3. Seek to improve awareness and provide possible solutions for oral health problems and needs throughout the community.</li> <li>4. Willingness to participate in the CPED Programmes to update knowledge and professional skill from time to time.</li> <li>5. Help and participate in the implementation of the national oral health policy.</li> <li>d. INTEGRATION:</li> <li>The knowledge gained from learning core basic and clinical science in medicine and dentistry are applied in the context of Oral Pathology for the following purpose:-</li> <li>1. To interpret radiological and/or laboratory features to make reliable pathological diagnosis, and thereby, tomanage human health and disease.</li> <li>3. In addition by integration of sound basic knowledge into clinical practice will enable students to develop and advance their skills for the betterment of patient care by applying scientific method either for critical appraisal of evidence based medicine or to pursue independent research relevant</li> </ul>		
<ul> <li>carrying outvarious surgical and other procedures.</li> <li>3. Carry out certain investigative procedures and ability to interpret laboratory findings.</li> <li>4. Promote oral health and help prevent oral diseases where possible.</li> <li>5. Control pain and anxiety among the patients during dental treatment.</li> <li>c. ATTITUDE:</li> <li>1. Willingness to apply the current knowledge of dentistry in the best interest of the patient and community.</li> <li>2. Maintain a high standard of professional ethics and conduct and apply these in all aspects of professional life.</li> <li>3. Seek to improve awareness and provide possible solutions for oral health problems and needs throughout the community.</li> <li>4. Willingness to participate in the CPED Programmes to update knowledge and professional skill from time to time.</li> <li>5. Help and participate in the implementation of the national oral health policy.</li> <li>d. INTEGRATION:</li> <li>The knowledge gained from learning core basic and clinical science in medicine and dentistry are applied in the context of Oral Pathology for the following purpose:-</li> <li>1. To understand the process of disease mechanism and consequential outcome.</li> <li>2. To interpret radiological and/or laboratory features to make reliable pathological diagnosis, and thereby, tomanage human health and disease.</li> <li>3. In addition by integration of sound basic knowledge into clinical practice will enable students to develop and advance their skills for the betterment of patient care by applying scientific method either for critical appraisal of evidence</li> </ul>		expectations and the right of the society to receive the best possible treatment available wherever possible.
<ul> <li>3. Carry out certain investigative procedures and ability to interpret laboratory findings.</li> <li>4. Promote oral health and help prevent oral diseases where possible.</li> <li>5. Control pain and anxiety among the patients during dental treatment.</li> <li>c. ATITUDE: <ol> <li>Willingness to apply the current knowledge of dentistry in the best interest of the patient and community.</li> <li>Maintain a high standard of professional ethics and conduct and apply these in all aspects of professional life.</li> <li>Seek to improve awareness and provide possible solutions for oral health problems and needs throughout the community.</li> <li>Willingness to participate in the CPED Programmes to update knowledge and professional skill from time to time.</li> <li>Help and participate in the implementation of the national oral health policy.</li> <li>MINTEGRATION:</li> <li>The knowledge gained from learning core basic and clinical science in medicine and dentistry are applied in the context of Oral Pathology for the following purpose:-</li> <li>To understand the process of disease mechanism and consequential outcome.</li> <li>To interpret radiological and/or laboratory features to make reliable pathological diagnosis, and thereby, tomanage human health and disease.</li> <li>In addition by integration of sound basic knowledge into clinical practice will enable students to develop and advance their skills for the betterment of patient care by applying scientific method either for critical appraisal of evidence</li> </ol> </li> </ul>		
<ul> <li>interpret laboratory findings.</li> <li>4. Promote oral health and help prevent oral diseases where possible.</li> <li>5. Control pain and anxiety among the patients during dental treatment.</li> <li>c. ATTITUDE: <ol> <li>Willingness to apply the current knowledge of dentistry in the best interest of the patient and community.</li> <li>Maintain a high standard of professional ethics and conduct and apply these in all aspects of professional life.</li> <li>Seek to improve awareness and provide possible solutions for oral health problems and needs throughout the community.</li> <li>Willingness to participate in the CPED Programmes to update knowledge and professional skill from time to time.</li> <li>Help and participate in the implementation of the national oral health policy.</li> <li>INTEGRATION:</li> <li>The knowledge gained from learning core basic and clinical science in medicine and dentistry are applied in the context of Oral Pathology for the following purpose:-</li> <li>To understand the process of disease mechanism and consequential outcome.</li> <li>To interpret radiological and/or laboratory features to make reliable pathological diagnosis, and thereby, tomanage human health and disease.</li> <li>In addition by integration of sound basic knowledge into clinical practice will enable students to develop and advance their skills for the betterment of patient care by applying scientific method either for critical appraisal of evidence</li> </ol> </li> </ul>		
<ul> <li>4. Promote oral health and help prevent oral diseases where possible.</li> <li>5. Control pain and anxiety among the patients during dental treatment.</li> <li>c. ATTITUDE: <ol> <li>Willingness to apply the current knowledge of dentistry in the best interest of the patient and community.</li> <li>Maintain a high standard of professional ethics and conduct and apply these in all aspects of professional life.</li> <li>Seek to improve awareness and provide possible solutions for oral health problems and needs throughout the community.</li> <li>Willingness to participate in the CPED Programmes to update knowledge and professional skill from time to time.</li> <li>Help and participate in the implementation of the national oral health policy.</li> <li>INTEGRATION:</li> <li>The knowledge gained from learning core basic and clinical science in medicine and dentistry are applied in the context of Oral Pathology for the following purpose:-</li> <li>To understand the process of disease mechanism and consequential outcome.</li> <li>To interpret radiological and/or laboratory features to make reliable pathological diagnosis, and thereby, tomanage human health and disease.</li> <li>In addition by integration of sound basic knowledge into clinical practice will enable students to develop and advance their skills for the betterment of patient care by applying scientific method either for critical appraisal of evidence</li> </ol> </li> </ul>		
<ul> <li>possible.</li> <li>5. Control pain and anxiety among the patients during dental treatment.</li> <li>c. ATTITUDE: <ol> <li>Willingness to apply the current knowledge of dentistry in the best interest of the patient and community.</li> <li>Maintain a high standard of professional ethics and conduct and apply these in all aspects of professional life.</li> <li>Seek to improve awareness and provide possible solutions for oral health problems and needs throughout the community.</li> <li>Willingness to participate in the CPED Programmes to update knowledge and professional skill from time to time.</li> <li>Help and participate in the implementation of the national oral health policy.</li> <li>INTEGRATION:</li> <li>The knowledge gained from learning core basic and clinical science in medicine and dentistry are applied in the context of Oral Pathology for the following purpose:-</li> <li>To understand the process of disease mechanism and consequential outcome.</li> <li>To interpret radiological and/or laboratory features to make reliable pathological diagnosis, and thereby, tomanage human health and disease.</li> <li>In addition by integration of sound basic knowledge into clinical practice will enable students to develop and advance their skills for the betterment of patient care by applying scientific method either for critical appraisal of evidence</li> </ol> </li> </ul>		
<ul> <li>treatment.</li> <li>c. ATTITUDE:</li> <li>1. Willingness to apply the current knowledge of dentistry in the best interest of the patient and community.</li> <li>2. Maintain a high standard of professional ethics and conduct and apply these in all aspects of professional life.</li> <li>3. Seek to improve awareness and provide possible solutions for oral health problems and needs throughout the community.</li> <li>4. Willingness to participate in the CPED Programmes to update knowledge and professional skill from time to time.</li> <li>5. Help and participate in the implementation of the national oral health policy.</li> <li>d. INTEGRATION:</li> <li>The knowledge gained from learning core basic and clinical science in medicine and dentistry are applied in the context of Oral Pathology for the following purpose:-</li> <li>1. To understand the process of disease mechanism and consequential outcome.</li> <li>2. To interpret radiological and/or laboratory features to make reliable pathological diagnosis, and thereby, tomanage human health and disease.</li> <li>3. In addition by integration of sound basic knowledge into clinical practice will enable students to develop and advance their skills for the betterment of patient care by applying scientific method either for critical appraisal of evidence</li> </ul>		
c. ATTITUDE:1. Willingness to apply the current knowledge of dentistry in the best interest of the patient and community.2. Maintain a high standard of professional ethics and conduct and apply these in all aspects of professional life.3. Seek to improve awareness and provide possible solutions for oral health problems and needs throughout the community.4. Willingness to participate in the CPED Programmes to update knowledge and professional skill from time to time.5. Help and participate in the implementation of the national oral health policy.d. INTEGRATION: The knowledge gained from learning core basic and clinical science in medicine and dentistry are applied in the context of Oral Pathology for the following purpose:- 1. To understand the process of disease mechanism and consequential outcome.2. To interpret radiological and/or laboratory features to make reliable pathological diagnosis, and thereby, tomanage human health and disease.3. In addition by integration of sound basic knowledge into clinical practice will enable students to develop and advance their skills for the betterment of patient care by applying scientific method either for critical appraisal of evidence		5. Control pain and anxiety among the patients during dental
<ul> <li>1. Willingness to apply the current knowledge of dentistry in the best interest of the patient and community.</li> <li>2. Maintain a high standard of professional ethics and conduct and apply these in all aspects of professional life.</li> <li>3. Seek to improve awareness and provide possible solutions for oral health problems and needs throughout the community.</li> <li>4. Willingness to participate in the CPED Programmes to update knowledge and professional skill from time to time.</li> <li>5. Help and participate in the implementation of the national oral health policy.</li> <li>d. INTEGRATION:</li> <li>The knowledge gained from learning core basic and clinical science in medicine and dentistry are applied in the context of Oral Pathology for the following purpose:-</li> <li>1. To understand the process of disease mechanism and consequential outcome.</li> <li>2. To interpret radiological and/or laboratory features to make reliable pathological diagnosis, and thereby, tomanage human health and disease.</li> <li>3. In addition by integration of sound basic knowledge into clinical practice will enable students to develop and advance their skills for the betterment of patient care by applying scientific method either for critical appraisal of evidence</li> </ul>		treatment.
<ul> <li>the best interest of the patient and community.</li> <li>2. Maintain a high standard of professional ethics and conduct and apply these in all aspects of professional life.</li> <li>3. Seek to improve awareness and provide possible solutions for oral health problems and needs throughout the community.</li> <li>4. Willingness to participate in the CPED Programmes to update knowledge and professional skill from time to time.</li> <li>5. Help and participate in the implementation of the national oral health policy.</li> <li>d. INTEGRATION:</li> <li>The knowledge gained from learning core basic and clinical science in medicine and dentistry are applied in the context of Oral Pathology for the following purpose:-</li> <li>1. To understand the process of disease mechanism and consequential outcome.</li> <li>2. To interpret radiological and/or laboratory features to make reliable pathological diagnosis, and thereby, tomanage human health and disease.</li> <li>3. In addition by integration of sound basic knowledge into clinical practice will enable students to develop and advance their skills for the betterment of patient care by applying scientific method either for critical appraisal of evidence</li> </ul>		c. ATTITUDE:
<ul> <li>2. Maintain a high standard of professional ethics and conduct and apply these in all aspects of professional life.</li> <li>3. Seek to improve awareness and provide possible solutions for oral health problems and needs throughout the community.</li> <li>4. Willingness to participate in the CPED Programmes to update knowledge and professional skill from time to time.</li> <li>5. Help and participate in the implementation of the national oral health policy.</li> <li>d. INTEGRATION:</li> <li>The knowledge gained from learning core basic and clinical science in medicine and dentistry are applied in the context of Oral Pathology for the following purpose:-</li> <li>1. To understand the process of disease mechanism and consequential outcome.</li> <li>2. To interpret radiological and/or laboratory features to make reliable pathological diagnosis, and thereby, tomanage human health and disease.</li> <li>3. In addition by integration of sound basic knowledge into clinical practice will enable students to develop and advance their skills for the betterment of patient care by applying scientific method either for critical appraisal of evidence</li> </ul>		
<ul> <li>and apply these in all aspects of professional life.</li> <li>3. Seek to improve awareness and provide possible solutions for oral health problems and needs throughout the community.</li> <li>4. Willingness to participate in the CPED Programmes to update knowledge and professional skill from time to time.</li> <li>5. Help and participate in the implementation of the national oral health policy.</li> <li>d. INTEGRATION:</li> <li>The knowledge gained from learning core basic and clinical science in medicine and dentistry are applied in the context of Oral Pathology for the following purpose:-</li> <li>1. To understand the process of disease mechanism and consequential outcome.</li> <li>2. To interpret radiological and/or laboratory features to make reliable pathological diagnosis, and thereby, tomanage human health and disease.</li> <li>3. In addition by integration of sound basic knowledge into clinical practice will enable students to develop and advance their skills for the betterment of patient care by applying scientific method either for critical appraisal of evidence</li> </ul>		
<ul> <li>3. Seek to improve awareness and provide possible solutions for oral health problems and needs throughout the community.</li> <li>4. Willingness to participate in the CPED Programmes to update knowledge and professional skill from time to time.</li> <li>5. Help and participate in the implementation of the national oral health policy.</li> <li>d. INTEGRATION:</li> <li>The knowledge gained from learning core basic and clinical science in medicine and dentistry are applied in the context of Oral Pathology for the following purpose:-</li> <li>1. To understand the process of disease mechanism and consequential outcome.</li> <li>2. To interpret radiological and/or laboratory features to make reliable pathological diagnosis, and thereby, tomanage human health and disease.</li> <li>3. In addition by integration of sound basic knowledge into clinical practice will enable students to develop and advance their skills for the betterment of patient care by applying scientific method either for critical appraisal of evidence</li> </ul>		
<ul> <li>for oral health problems and needs throughout the community.</li> <li>4. Willingness to participate in the CPED Programmes to update knowledge and professional skill from time to time.</li> <li>5. Help and participate in the implementation of the national oral health policy.</li> <li>d. INTEGRATION:</li> <li>The knowledge gained from learning core basic and clinical science in medicine and dentistry are applied in the context of Oral Pathology for the following purpose:-</li> <li>1. To understand the process of disease mechanism and consequential outcome.</li> <li>2. To interpret radiological and/or laboratory features to make reliable pathological diagnosis, and thereby, tomanage human health and disease.</li> <li>3. In addition by integration of sound basic knowledge into clinical practice will enable students to develop and advance their skills for the betterment of patient care by applying scientific method either for critical appraisal of evidence</li> </ul>		
<ul> <li>community.</li> <li>4. Willingness to participate in the CPED Programmes to update knowledge and professional skill from time to time.</li> <li>5. Help and participate in the implementation of the national oral health policy.</li> <li>d. INTEGRATION: The knowledge gained from learning core basic and clinical science in medicine and dentistry are applied in the context of Oral Pathology for the following purpose:-</li> <li>1. To understand the process of disease mechanism and consequential outcome.</li> <li>2. To interpret radiological and/or laboratory features to make reliable pathological diagnosis, and thereby, tomanage human health and disease.</li> <li>3. In addition by integration of sound basic knowledge into clinical practice will enable students to develop and advance their skills for the betterment of patient care by applying scientific method either for critical appraisal of evidence</li> </ul>		
<ul> <li>4. Willingness to participate in the CPED Programmes to update knowledge and professional skill from time to time.</li> <li>5. Help and participate in the implementation of the national oral health policy.</li> <li>d. INTEGRATION:</li> <li>The knowledge gained from learning core basic and clinical science in medicine and dentistry are applied in the context of Oral Pathology for the following purpose:-</li> <li>1. To understand the process of disease mechanism and consequential outcome.</li> <li>2. To interpret radiological and/or laboratory features to make reliable pathological diagnosis, and thereby, tomanage human health and disease.</li> <li>3. In addition by integration of sound basic knowledge into clinical practice will enable students to develop and advance their skills for the betterment of patient care by applying scientific method either for critical appraisal of evidence</li> </ul>		
<ul> <li>update knowledge and professional skill from time to time.</li> <li>5. Help and participate in the implementation of the national oral health policy.</li> <li>d. INTEGRATION:</li> <li>The knowledge gained from learning core basic and clinical science in medicine and dentistry are applied in the context of Oral Pathology for the following purpose:-</li> <li>1. To understand the process of disease mechanism and consequential outcome.</li> <li>2. To interpret radiological and/or laboratory features to make reliable pathological diagnosis, and thereby, tomanage human health and disease.</li> <li>3. In addition by integration of sound basic knowledge into clinical practice will enable students to develop and advance their skills for the betterment of patient care by applying scientific method either for critical appraisal of evidence</li> </ul>		
<ul> <li>5. Help and participate in the implementation of the national oral health policy.</li> <li>d. INTEGRATION:</li> <li>The knowledge gained from learning core basic and clinical science in medicine and dentistry are applied in the context of Oral Pathology for the following purpose:-</li> <li>1. To understand the process of disease mechanism and consequential outcome.</li> <li>2. To interpret radiological and/or laboratory features to make reliable pathological diagnosis, and thereby, tomanage human health and disease.</li> <li>3. In addition by integration of sound basic knowledge into clinical practice will enable students to develop and advance their skills for the betterment of patient care by applying scientific method either for critical appraisal of evidence</li> </ul>		
<ul> <li>oral health policy.</li> <li>d. INTEGRATION:</li> <li>The knowledge gained from learning core basic and clinical science in medicine and dentistry are applied in the context of Oral Pathology for the following purpose:-</li> <li>1. To understand the process of disease mechanism and consequential outcome.</li> <li>2. To interpret radiological and/or laboratory features to make reliable pathological diagnosis, and thereby, tomanage human health and disease.</li> <li>3. In addition by integration of sound basic knowledge into clinical practice will enable students to develop and advance their skills for the betterment of patient care by applying scientific method either for critical appraisal of evidence</li> </ul>		
<ul> <li>d. INTEGRATION:</li> <li>The knowledge gained from learning core basic and clinical science in medicine and dentistry are applied in the context of Oral Pathology for the following purpose:-</li> <li>1. To understand the process of disease mechanism and consequential outcome.</li> <li>2. To interpret radiological and/or laboratory features to make reliable pathological diagnosis, and thereby, tomanage human health and disease.</li> <li>3. In addition by integration of sound basic knowledge into clinical practice will enable students to develop and advance their skills for the betterment of patient care by applying scientific method either for critical appraisal of evidence</li> </ul>		
<ul> <li>science in medicine and dentistry are applied in the context of Oral Pathology for the following purpose:-</li> <li>1. To understand the process of disease mechanism and consequential outcome.</li> <li>2. To interpret radiological and/or laboratory features to make reliable pathological diagnosis, and thereby, tomanage human health and disease.</li> <li>3. In addition by integration of sound basic knowledge into clinical practice will enable students to develop and advance their skills for the betterment of patient care by applying scientific method either for critical appraisal of evidence</li> </ul>		
<ul> <li>science in medicine and dentistry are applied in the context of Oral Pathology for the following purpose:-</li> <li>1. To understand the process of disease mechanism and consequential outcome.</li> <li>2. To interpret radiological and/or laboratory features to make reliable pathological diagnosis, and thereby, tomanage human health and disease.</li> <li>3. In addition by integration of sound basic knowledge into clinical practice will enable students to develop and advance their skills for the betterment of patient care by applying scientific method either for critical appraisal of evidence</li> </ul>		The knowledge gained from learning core basic and clinical
<ul> <li>Oral Pathology for the following purpose:-</li> <li>1. To understand the process of disease mechanism and consequential outcome.</li> <li>2. To interpret radiological and/or laboratory features to make reliable pathological diagnosis, and thereby, tomanage human health and disease.</li> <li>3. In addition by integration of sound basic knowledge into clinical practice will enable students to develop and advance their skills for the betterment of patient care by applying scientific method either for critical appraisal of evidence</li> </ul>		
<ol> <li>To understand the process of disease mechanism and consequential outcome.</li> <li>To interpret radiological and/or laboratory features to make reliable pathological diagnosis, and thereby, tomanage human health and disease.</li> <li>In addition by integration of sound basic knowledge into clinical practice will enable students to develop and advance their skills for the betterment of patient care by applying scientific method either for critical appraisal of evidence</li> </ol>		
<ul> <li>consequential outcome.</li> <li>2. To interpret radiological and/or laboratory features to make reliable pathological diagnosis, and thereby, tomanage human health and disease.</li> <li>3. In addition by integration of sound basic knowledge into clinical practice will enable students to develop and advance their skills for the betterment of patient care by applying scientific method either for critical appraisal of evidence</li> </ul>		1. To understand the process of disease mechanism and
<ul> <li>make reliable pathological diagnosis, and thereby, tomanage human health and disease.</li> <li>3. In addition by integration of sound basic knowledge into clinical practice will enable students to develop and advance their skills for the betterment of patient care by applying scientific method either for critical appraisal of evidence</li> </ul>		
human health and disease. 3. In addition by integration of sound basic knowledge into clinical practice will enable students to develop and advance their skills for the betterment of patient care by applying scientific method either for critical appraisal of evidence		2. To interpret radiological and/or laboratory features to
3. In addition by integration of sound basic knowledge into clinical practice will enable students to develop and advance their skills for the betterment of patient care by applying scientific method either for critical appraisal of evidence		make reliable pathological diagnosis, and thereby, tomanage
clinical practice will enable students to develop and advance their skills for the betterment of patient care by applying scientific method either for critical appraisal of evidence		human health and disease.
their skills for the betterment of patient care by applying scientific method either for critical appraisal of evidence		3. In addition by integration of sound basic knowledge into
their skills for the betterment of patient care by applying scientific method either for critical appraisal of evidence		clinical practice will enable students to develop and advance
scientific method either for critical appraisal of evidence		



		to medical/dental practice.
Fourth Year	Oral Medicine	a. Knowledge and Understanding :
Fourth Year BDS	Oral Medicine and Radiology	<ul> <li>a. Knowledge and Understanding :</li> <li>1. Adequate knowledge of the scientific foundations on which dentistry is based and good understanding of various relevant scientific methods, principles of biological functions and should be able to evaluate and analyse scientifically various established facts and data.</li> <li>2. Adequate knowledge of the development, structure and function of the teeth, mouth and jaws and associated tissues both in health and disease and their relationship and effect on general-state of health and also the bearing on physical and social well-being of the patient.</li> <li>3. Adequate knowledge of clinical disciplines and methods, which provide a coherent picture of anomalies, lesions and diseases of the teeth, mouth and jaws and preventive, diagnostic and therapeutic aspects of dentistry.</li> <li>4. Adequate clinical experience required for general dental practice</li> <li>5. Adequate knowledge of biological function and behaviour of persons in health and sickness as well as the influence of the natural and social environment on the state of health so</li> </ul>
		far as it affects dentistry.
		b. Skills :
		<ol> <li>Able to diagnose and manage various common dental problems encountered in general dental practice, keeping in mind the expectations and the right of the society to receive the best possible treatmentavailable wherever possible.</li> <li>Acquire skill to prevent and manage complications if encountered while carrying out various dental surgical and other procedures. Possess skill to carry out required investigative procedures including clinical and radiological investigations and ability to interpret laboratory findings.</li> <li>Promote oral health and help to prevent oral diseases</li> </ol>
		wherever possible.



		4. Accurate planning of treatment
		5. Competent in control of pain and anxiety during dental
		treatment.
		c. Attitude:
		A graduate should develop during the training period the
		following attitudes.
		<b>1.</b> Willing to apply current knowledge of dentistry in the best
		interest of the patients and the community.
		<b>2.</b> Maintain a high standard of professional ethics and conduct
		and apply these in all aspects of professional life.
		<b>3.</b> Seek to improve awareness and provide possible solutions
		for oral health problems and needs throughout the
		community.
		<b>4.</b> Willingness to participate in the continuing education
		programmes to update knowledge and professional skills
		from time to time.
		<b>5.</b> To help and to participate in the implementation of national
		health programmes.
		d. Integration:
		<b>1.</b> From the integrated teaching, the student shall be able to
		describe the various signs and symptoms and interpret the
		clinical manifestation of disease processes.
		<b>2.</b> Horizontal integration can be done in common with basic
		science departments, and vertical integration can be done
		with clinical departments
Fourth Year	Pedodontics	a. Knowledge and understanding:
BDS	and	1. Adequate knowledge of the scientific foundations' on
	Preventive	which dentistry is based and good understanding ofvarious
	Dentistry	relevant scientific methods, principles of biological functions;
		ability to evaluate and analyze scientifically various
		established facts and data.
		2. Adequate knowledge of the development, structure and
		function of the teeth, mouth and Jaws and associated tissues
		both in health and disease and their relationship and effect on
		general state of health and also bearing on physical and social
		well being of the patient.



	3. Adequate knowledge of clinical disciplines and methods which provide a coherent picture of anomalies, lesions and
	diseases of the teeth, mouth and jaws and preventive
	diagnostic and therapeutic aspects of dentistry.
	4. Adequate clinical experience required for general dental
	practice
	5. Adequate knowledge of the constitution, biological
	function and behaviour of persons in health and sickness as
	well as the influence of the natural and social environment on
	the state of health in so far as it affect dentistry.
	b. Skills:
	A graduate should be able to demonstrate the following skills
	necessary for practice of dentistry.
	1. Diagnose and manage various common dental problems
	encountered in general dental practice keeping in mind the
	expectations and the right of' the society to receive the best
	possible treatment available wherever possible.
	2. Prevent and manage complications if encountered while
	carrying out various surgical and other procedures.
	3. Carry out certain investigative procedures and ability to
	interpret laboratory findings.
	4. Promote oral health and help prevent oral diseases where
	possible.
	5.Control pain and anxiety among the patients during dental
	treatment.
	c. Attitude:
	A graduate should develop during the training period the
	following attitudes.
	1. Willingness to apply the current knowledge of dentistry in
	the best interest of the patient and community.
	2. Maintain a high standard of professional ethics and conduct
	and apply these in all aspects of professional life.
	3. Seek to improve awareness and provide possible solutions
	for oral health problems and needs throughout the
	community.
	4. Willingness to participate in the CPED Programmes to
	update knowledge and professional skill from time totime.



Fourth Year	Orthodontics	<ul> <li>5. Help and participate in the implementation of the national oral health policy</li> <li>d. Integration:</li> <li>1. A graduate should have good knowledge and should be able to apply the different concepts and manage the patient as a whole.</li> <li>a. KNOWLEDGE:</li> </ul>
BDS	and Dentofacial Ortopaedics	<ol> <li>Demonstrate understanding of basic sciences relevant to speciality;</li> <li>Describe aetiology, pathophysiology, principles of diagnosis and management of common problems within the speciality in adults and children;</li> <li>Identify social, economic, environmental and emotional determinants in a given case and take them into accountfor planned treatment;</li> <li>Recognise conditions that may be outside the area of speciality or competence and to refer them to the concerned specialist;</li> <li>Knowledge by self study and by attending courses, conferences and seminars pertaining to speciality;</li> <li>Undertake audit, use information technology and carry out research in both basic and clinical with the aim of publishing or presenting the work at various scientific gathering.</li> <li>SKILLS:</li> <li>take a proper clinical history, examine the patient, perform essential diagnostic procedures and order relevant tests and interpret them to come to a reasonable diagnosis about the condition;</li> <li>acquire adequate skills and competence in performing various procedures as required in the speciality.</li> <li>CATTITUDE: HUMAN VALUES, ETHICAL PRACTICE AND COMMUNICATION ABILITIES.</li> <li>adopt ethical principles in all aspects of practice;</li> </ol>



		<ol><li>foster professional honesty and integrity;</li></ol>
		3. deliver patient care irrespective of social status,
		caste, creed, or religion of the patient;
		4. develop communication skills, to explain various options
		available and obtain a true informed consent from the
		patient;
		5. provide leadership and get the best out of his team in a
		congenial working atmosphere;
		6. apply high moral and ethical standards while carrying out
		human or animal research;
		7. be humble and accept the limitations in his knowledge and
		skill and to ask for help from colleagues whenneeded;
		8. respect patient's rights and privileges including patient's
		right to information and right to seek a second opinion
		d. INTEGRATION:
		1. Students should have a holistic understanding of each of
		the pathological situation and be able to frame a
		comprehensive treatment plan and deliver treatment to the
		limitations of what she/ he is trained and efficient and at the
		same time refer to the concerned specialists thereafter for
		opinion / further management
Fourth Year	Periodontology	a. Knowledge and understanding:
BDS		To have adequate knowledge and understanding of the basic
		periodontal tissues, etiology, pathophysiology, diagnosis and
		treatment planning for various periodontal disease/ problem.
		b. Skill:
		To chart a proper clinical history after thorough examination
		of the patient, able to perform diagnostic procedure; able to
		interpret laboratory investigation; arrive at a provisional /
		definitive diagnosis regarding the periodontal problem in
		question.
		c. Attitude:
		To develop the right attitude to store his knowledge and the
		willingness to learn newer concept so as to keep pace with
		current technology and development; also to seek opinion
		from an allied Medical Dental specialist as and when required.




		<b>d</b> . Integration: From the integrated teaching of other clinical sciences, the
		students shall be able to describe the various signs, and
		symptoms and interpret the clinical manifestations of disease
		processes.
Fourth Year	Prosthodontics	a. KNOWLEDGE:
BDS	And Crown	1. Adequate knowledge of the scientific foundations on which
	And	dentistry is based and good understanding of various relevant
	Bridge	scientific methods, principles of biological functions, ability to
		evaluate and analyze scientifically various established facts
		and deals.
		2. Adequate knowledge of the development, structure and
		function of the teeth, mouth and jaws and associated tissues
		both in health and disease and their relationship and effect on
		general state of health and also bearing on physical and social
		well being of the patient
		3. Adequate knowledge of clinical disciplines and methods
		which provide a coherent picture of anomalies, lesions and
		diseases of the teeth, mouth and jaws and preventive
		diagnostic and therapeutic aspects of dentistry.
		4. Adequate clinical experience required for the general
		dental practice.
		5. Adequate knowledge of the constitution, biological
		functions and behavior of persons in health and sickness as
		well as the influence of the natural and social environment on
		the state of health in so far as it affects dentistry.
		<b>b. ATTITUDE:</b>
		1. During the training period, a graduate should develop the following attitudes.
		2. Willingness to apply the current knowledge of dentistry in
		the best interest of the patient and community.
		3. Maintain a high standard of professional ethics and conduct
		and apply these in all aspects of professional life.
		4. Seek to improve awareness and provide possible solutions
		for oral health problems and needs throughout the
		community.
		······································



		5. Willingness to participate in the CPED programmes to
		update knowledge and professional skill time to time.
		6. Help and participate in the implementation of the National
		Oral Health Policy.
		c. SKILLS:
		A graduate should be able to demonstrate the following skills
		necessary for practice in dentistry.
		1. Diagnose and mange various common dental problems
		encountered in general dental practice keeping in mind the
		expectations and the right of the society to receive the best
		possible treatment available wherever possible.
		2. Prevent and manage complications if encountered while
		carrying out various surgical and other procedures.
		3. Carry out certain investigative procedures and ability to
		interpret laboratory findings.
		4. Promote oral health and help prevent oral disease where
		possible.
		5. Control pain and anxiety among the patients during dental
		treatment.
		d. INTEGRATION:
		Integrated knowledge about all the divisions in
		Prosthodontics (CD,RPD,FPD,IMPLANTS etc)
Fourth Year	Conservative	a. KNOWLEDGE AND UNDERSTANDING:
BDS	Dentistry And	The graduate should acquire the following during the period
	Endodontics	of training.
		1. Adequate knowledge and understanding of Etiology,
		Diagnosis and Treatment procedures.
		2. Adequate knowledge of the scientific foundations on which
		dentistry is based and good understanding of various relevant
		scientific methods, principles of biological functions and
		should be able to evaluate and analyze scientifically various
		established facts and data.
		3. Adequate knowledge of the development, structure and
		function of the teeth, mouth and jaws and associated tissues
		both in health and disease and their relationship and effect on
		general-state of health and also the bearing on physical and



VAAC Accredited Dental College
social well-being of the patient.
4. Adequate knowledge of clinical disciplines and methods,
which provide a coherent picture of anomalies, lesions and
diseases of the teeth, mouth and jaws and preventive,
diagnostic and therapeutic aspects of dentistry.
5. Adequate clinical experience required for general dental
practice.
6. Adequate knowledge of biological function and behavior of
persons in health and sickness as well as the influence of the
natural and social environment on the state of health so far as
it affects dentistry.
b. SKILLS:
1. A graduate should be able to demonstrate the following
skills necessary for practice of dentistry. Able to diagnose and
manage various common dental problems encountered in
general dental practice, keeping in mind the expectations and
the right of the society to receive the best possible
treatment available wherever possible.
2. Acquire skill to prevent and manage complications if
encountered while carrying out various dental surgical and
other procedures.
3. Possess skill to carry out required investigative procedures
and ability to interpret laboratory findings.
4. Promote oral health and help to prevent oral diseases
wherever possible.
5. Competent in control of pain and anxiety during dental
treatment.
c. ATTITUDE:
A graduate should develop during the training period the
following attitudes.
1. Have empathy for the patient and do the best possible as
situation demands
2. Willing to apply current knowledge of dentistry in the best
interest of the patients and the community.
3. Maintain a high standard of professional ethics and conduct
and apply these in all aspects of professional life.
4. Seek to improve awareness and provide possible solutions



		for oral health problems and needs throughout the
		community.
		5. Willingness to participate in the continuing education
		programmes to update knowledge and professional skills
		from time to time.
		6. To help and to participate in the implementation of
		national health programmes.
		d. INTEGRATION:
		1. At the conclusion of the course the student should be able
		to diagnose and treat the disease efficiently.
		2. Should integrate interdisciplinary approach and
		management.
Fourth Year	Oral and	a. Knowledge and Understanding:
BDS	Maxillofacial	At the end of the course and clinical training the graduate is
	Surgery	expected to -
		<b>1.</b> Apply the knowledge gained in the related medical subjects
		like pathology, Microbiology and general medicine in the
		management of patients with oral surgical problems
		2. Diagnose, manage and treat (understand the principles of
		treatment) patients with oral surgical problems.
		<b>3.</b> Gain Knowledge of a range of surgical treatments.
		<b>4.</b> Be able to decide the requirement of a patient to have oral
		surgical specialist opinion or treatment.
		5. Understand the principles of in-patient management.
		6. Understand the management of major oral surgical
		procedures and principles involved in patient management.
		<b>7.</b> Know the ethical issues and have communication ability.
		b. Skills:
		1. A graduate should have acquired the skill to examine any
		patient with an oral surgical problem in an orderly manner, be
		able to understand requisition of various clinical and
		laboratory investigations and is capable of formulating
		differential diagnosis.
		<b>2.</b> Should be competent in the extraction of teeth under both
		local and general anaesthesia.
		3. Should be able to carry out certain minor oral surgical



	procedures under LA like frenectomy, alveolar procedures &
	biopsy etc.
	<b>4.</b> Ability to assess, prevent and manage various
	complications during and after surgery.
	<ol><li>Able to provide/primary care and manage medical</li></ol>
	emergencies in the dental office.
	6. Understand the management of major oral surgical
	problems and principles involved, in inpatient management.
	c. Attitude:
	A graduate should develop during the training period the
	following attitudes
	1. Willingness to apply the current knowledge of dentistry in
	the best interest of the patient and community.
	2. Maintain a high standard of professional ethics and
	conduct and apply these in all aspects of professional life.
	3. Seek to improve awareness and provide possible
	solutions for oral health problems and needs throughout
	the community.
	4. Willingness to participate in the CDE programmes to
	update knowledge and professional skill from time to time
	5. Help and participate in the implementation of the national
	oral health policy.
	d. Integration:
	Horizontal integration - Provision of learning within the
	structure where individual departments/subject areas
	contribute to the development and delivery of learning in a
	meaningful, holistic manner. Links are made between the
	different subject areas and that learning is enriched by the
	connections and interrelationships being made explicit by this
	process.
	Vertical integration - combination of basic and clinical
	sciences in such a way that the traditional divide between
	preclinical and clinical studies is broken down. Basic science is
	represented explicitly in the curriculum within the clinical
	environments during all the years of undergraduate education
	and beyond into postgraduate training and continuing
	professional development.



Fourth Year BDS	Public Health Dentistry	a. <b>KNOWLEDGE:</b> Apply basic sciences knowledge regarding etiology, diagnosis and management of all the oral conditions at the individual and community level Identify social, economic, environmental and emotional determinants in a given individual patient or a community for the purpose of planning and execution of community oral health programme. Ability to conduct oral health surveys in
		order to identify all the oral health problems affecting the community and find solutions using multi disciplinary approach. Ability to act as a consultant in Community Oral Health and take part in research (both basic and clinical), present and publish the outcome at various scientific conferences and journals, both national and international. <b>b</b> . <b>SKILLS:</b> Take history, conduct clinical examination including all
		diagnostic procedures to arrive at diagnosis at the individual level and conduct survey of the community at a state and national level of all conditions related to oral health to arrive at community diagnosis. Plan and perform all necessary treatment , prevention, and promotion of Oral Health at the individual and community level. Plan appropriate Community Oral Health Programme, conduct the programme and evaluate, at the community level. Ability to make use of
		knowledge of epidemiology to identify causes and plan appropriate preventive and control measures. Develop appropriate person power at various levels and their effective utilization. Conduct survey and use appropriate methods to impart Oral Health Education Develop ways of helping the community towards easy payment plan, followed by evaluation of their oral health care needs. Develop the planning, implementation, evaluation and administrative skills to carry out successful Community oral Health programmes



	Adopt ethical principles in all aspects of Community Oral
	Health activities. To apply ethical and moral standards while
	carrying out epidemiological research. Develop
	communication skills, in particular to
	explain the causes and prevention of oral health diseases to
	the patient. Be humble and accept the limitations in his
	knowledge and skill and to ask
	for help from colleagues when needed and promote
	teamwork approach.
	Respect patient's rights and privileges including patient's right
	to information and right to seek a second opinion
	d. INTEGRATION:
	At the conclusions of the course the student should be able to
	communicate the needs of the community efficiently, inform
	the society of all the recent methodologies in preventing oral
	disease.
1 1	

## **COURSE OUTCOME**

PROGRAM	COURSE	COURSE OUTCOME
First BDS		b. KNOWLEDGE AND UNDERSTANDING:
	Anatomical science	<ol> <li>Know the normal disposition of the structures in the body while clinically examining a Patient and while conducting the clinical procedures</li> <li>Know the anatomical basis of disease and injury</li> <li>Know the microscopic structure of the various tissues, a prerequisite for understanding the disease process.</li> <li>Know the nervous system to locate the site of lesion according to the sensory and or the motor deficits encountered</li> <li>Have an idea about the basis of the abnormal development, critical stages of development, effects of teratogens, genetic mutations and environmental hazards</li> <li>Know the sectional anatomy of the head and neck and</li> </ol>



		brain to read the features in the Radiographs and thepicture
		taken by modern technique
		7. Know the anatomy of cardiopulmonary resuscitation
		SKILLS:
		<ol> <li>To locate various structure of the body and to mark the topography of the living anatomy</li> <li>To identify various tissues under microscope</li> <li>To identify the features in radiography and modern imaging</li> </ol>
		techniques.
		4. To detect various congenital abnormalities
		ATTITUDE:
		<ol> <li>Willingness to apply the current knowledge of dentistry in the best interest of the patient and community</li> <li>Seek to improve awareness and provide possible solutions for oral health problems and needs throughout the community</li> </ol>
First BDS	Physiology	b. KNOWLEDGE AND UNDERSTANDING
		<ol> <li>Explain the normal functioning of all the organ systems and their interactions for well co-ordinated total body function.</li> <li>Assess the relative contribution of each organ system towards the maintenance of the milieu interior.</li> <li>List the physiological principles underlying the pathogenesis and treatment of disease</li> </ol>
		b. SKILLS:
		At the end of the course, the student shall be able to 1. Conduct experiments designed for the study of physiological phenomena.




		2. Interpret experimental and investigative data
		<ol><li>Distinguish between' normal and abnormal data</li></ol>
		derived as a result of tests which he/she has
		performed and observed in the laboratory.
		c. ATTITUDE:
		1. To develop the attitude to serve the rural
		community.
		d. INTEGRATION:
		u. INTEGRATION.
		1. At the end of the integrated teaching the student
		shall acquire an integrated knowledge of organ
		structure and function and its regulatory mechanisms.
First BDS		KNOWLEDGE AND UNDERSTANDING
		At the end of the course, the student should be able to:
		1. describe the molecular and functional organization of a cell
		and list its subcellular components;
		2. delineate structure, function and inter-relationships of
		biomolecules and consequences of deviation from normal;
		3. summarize the fundamental aspects of enzymology and
		clinical application wherein regulation of enzymatic activity is
		altered;
		4. describe digestion and assimilation of nutrients and
	Biochemistry	consequences of malnutrition;
		5. integrate the various aspects of metabolism and their
		regulatory pathways;
		6. explain the biochemical basis of inherited disorders with
		their associated sequelae;
		7. describe mechanisms involved in maintenance of body fluid
		and pH homeostasis;
		8. outline the molecular mechanisms of gene expression and
		regulation, the principles of genetic engineering andtheir
		application in dentistry
		9. summarize the molecular concepts of body defence and



		their application in dentistry
		10. outline the biochemical basis of environmental health
		hazards, biochemical basis of cancer and carcinogenesis
		11. explain the principles of various conventional and
		specialized laboratory investigations and instrumentation
		analysis and interpretation of a given data relevant to
		dentistry
		12. suggest experiments to support theoretical concepts and
		clinical diagnosis.
		SKILLS:
		At the end of the course, the student should be able to :
		1. make use of conventional techniques/instruments to
		perform biochemical analysis relevant to clinical screening
		and diagnosis
		2. analyze and interpret investigative data;
		3. demonstrate the skills of solving scientific and clinical
		problems and decision making in dentistry.
		ATTITUDE:
		1. At the end of the course, the student should be able to
		understand the biochemical basis of the health and diseases. INTEGRATION:
		1. The knowledge acquired in biochemistry should help the
		students to integrate molecular events with structure and
		function of the human body
First BDS	Dental	KNOWLEDGE AND UNDERSTANDING:
	Anatomy,	1. To acquire an understanding of how cells, tissues, and
	Embryology	organs develop and function in order to gain a clear
	And Oral Histology	perspective of these structures as a basis for understanding
	Oral Histology	oral biology/ecology
		2. To develop a comprehension of the principles of
		embryogenesis and human development with emphasis on
		the face and structures of the oral cavity
		3. To understand, comprehend, describe, compare, and



illustrate the histologic characteristics of oral tissues in health and diseased states
4. To develop a professional vocabulary of terminology
related to the head and neck, the oral complex, and the teeth
so as to apply in clinical scenario
5. To identify, locate, and relate the gross anatomical
structures of the head and neck to include various teeth, the
bones of the skull, musculature, major nerves, glands and the
circulatory and lymphatic systems.
6. To identify the histologic and anatomic features of the
extra-oral and intraoral structures.
7. To compare and contrast the human dentition in
relationship to location, function, and morphology
8. To identify, comprehend, describe the sequence and
eruption patterns of primary and permanent teeth and their
implications on future oral and overall health
9. To understand the oral physiology, unique biochemical
basis behind of oral musculature, glands and movements
10. To be able to clinically apply and incorporate knowledge
of tooth morphology, dental occlusion, head and neck
anatomy, histology, and embryology into patient assessment,
preventive management, treatment planning, and patient
education in future
SKILLS:
1. Able to carve and reproduce the morphology of human
permanent teeth in wax blocks
2. Able to identify different oral hard tissues in clinical
situations
3. Able to differentiate normal from abnormal and diseased
states
4. Able to identify various types of human teeth based on
their morphology
5. Able to appreciate the influence of age, gender and race on
oral and para-oral structures
6. Able to locate the different areas/surfaces of the teeth
7. Able to understand the implications of the disease process
and ageing on normal oral structures



		<ul> <li>8. Able to appreciate the eruption and shedding pattern of human teeth</li> <li>9. Able to appreciate and integrate the concept of occlusion, range of human jaw movements in preclinical and clinical situations</li> <li>10. Able to use effectively the terminologies and anatomical terms for clinical and patient communications</li> <li><b>Competencies specific to the subject</b></li> <li>1. To gain knowledge about the microscopic configuration of normal histological structure of both soft and hard tissues.</li> </ul>
Second Year	General	a. KNOWLEDGE AND UNDERSTANDING:
BDS	Pathology	1. To demonstrate and analyze pathological changes at
		macroscopic and microscopic levels and explain their
		observations in terms of disease processes.
		2. To integrate knowledge from the basic sciences, clinical
		medicine and dentistry in the study of Pathology.
		3. To demonstrate understanding of the capabilities and limitations of morphological pathology in its contribution to
		medicine, dentistry and biological research.
		4. To demonstrate ability to consult resource materials
		outside lectures, laboratory and tutorial classes.
		b. SKILLS:
		1. A dental graduate should be able to identify the abnormal
		diseases like tumor, non tumours and also to arrive what are
		the investigations needed for the diagnosis of the diseases.
		2. Carry out certain investigations and ability to interpret lab
		findings
		c.ATTITUDE:
		1. A dental student must be willing to apply the knowledge
		gained in pathology in the best interest of the patient and the community.
		2. Maintain a high standard of professional ethics In patient
		care and also in carrying out the diagnostic modalities.
		3. Willing to update knowledge in pathological conditions and
		diagnostic investigations from time to time.



		d. INTEGRATION
		The dental student must be able to integrate the pathological
		aspects with the diseases so that it helps to understand the
		disease nature and management of the disease.
Second Year	Microbiology	a. KNOWLEDGE AND UNDERSTANDING:
BDS		At the end of the Microbiology course the student is expected
		to
		1. Understand the basics of various branches of Microbiology
		and able to apply the knowledge relevantly.
		2. Apply the knowledge gained in related medical subjects like
		General Medicine and General Surgery and Dental subjects
		like Oral Pathology, Community Dentistry, Periodontics, Oral
		Surgery, Pedodontics, Conservative Dentistry and Oral
		Medicine in higher classes.
		3. Understand and practice various methods of Sterilisation
		and disinfection in dental clinics.
		4. Have a sound understanding of various infectious diseases
		and lesions in the oral cavity.
		5. Awareness of Health care associated infections and their
		prevention in dental practice
		b. SKILLS
		1. Student should have acquired the skill to diagnose,
		differentiate various oral lesions.
		2. Should be able to select, collect and transport clinical
		specimens to the laboratory.
		3. Should be able to carry out proper aseptic procedures in
		the dental clinic.
		4. Interpretation of antimicrobial susceptibility tests and to
		make right choice of antibiotic based on spectrum of infection
		and ensure appropriate use to avoid antibiotic resistance.
		c. ATTITUDE:
		i. To apply knowledge in the interest of the individual patient
		and community.
		ii. Maintain high standards of professional ethics in patient
		care and in carrying out diagnostic tests.
		iii. To update knowledge from time to time with regard to



		diagnostics and immunoprophylaxis.
		d. INTEGRATION:
		1. At the end of integrated teaching the student shall acquire
		integrated knowledge from different disciplines which
		includes etiology, morphology, pathogenesis, clinical features,
		laboratory diagnosis, treatment, prevention and control of
		infectious diseases.
Second Year	General	a) KNOWLEDGE AND UNDERSTANDING:
BDS	Pharmacology	At the end of the course the student shall be able to
		<b>1.</b> Describe the pharmacokinetics and pharmacodynamics of
		essential and commonly used drugs in general and in
		dentistry in particular.
		2. List the indications, contraindications, interactions and
		adverse reactions of commonly used drugs with reason.
		<b>3.</b> Tailor the use of appropriate drugs in disease with
		consideration to its cost, efficacy, safety for individual and
		mass therapy needs.
		4. Indicate special care in prescribing common and essential
		drugs in special medical situations such as pregnancy,
		lactation, old age, renal, hepatic damage and immune
		compromised patients.
		5. Integrate the rational drug therapy in clinical
		pharmacology.
		<b>6.</b> Indicate the principles underlying the concepts of "Essential
		drugs
		b) SKILLS:
		At the end of the course student shall be able to:
		1. Prescribe drugs for common medical and dental ailments.
		2. Appreciate adverse reactions and drug interactions of
		commonly used drugs
		3. Observe experiments designed for study of effects of drugs.
		4. Critically evaluate drug formulations and be able to
		interpret the clinical pharmacology of marketedpreparations
		commonly used in dentistry.
		c) ATTITUDE:
		1. To develop the attitude to serve the rural community



		d) INTEGRATION:
		1. Practical knowledge of use of drugs in clinical practice will
		be acquired through integrated teaching with clinical
		departments
Second Year	Dental	a. KNOWLEDGE AND UNDERSTANDING:
BDS	Materials	
220	materials	The graduate should acquire the following during the period
		of training
		Adequate knowledge of the scientific foundations on which
		dentistry is based and good understanding of various relevant
		scientific methods, principles of biological functions and
		should be able to evaluate and analyse
		scientifically various established facts and data.
		To understand the evolution and development of science of
		dental materials.
		To know about the manipulation technique of various
		restorative materials.
		b. SKILLS:
		A graduate should be able to demonstrate the following skills
		necessary for practice of dentistry. To develop skills in the
		management of various materials in dentistry. Students
		should know about the physical and chemical properties of
		the dental materials
		c. ATTITUDE:
		A graduate should develop during the training period the
		following attitudes.
		Willing to apply current knowledge of dentistry in the best
		interest of the patients and the community. Maintain a high
		standard of professional ethics and conduct and apply these
		in all aspects of professional life. Seek to improve awareness
		and provide possible solutions for oral health problems
		and needs throughout the community. Willingness to
		participate in the continuing education programmes to
		update knowledge and professional skills from time to time.
		To help and to participate in the implementation of National
		Health Programmes.



Second Year	Pre clinical	a. KNOWLEDGE AND UNDERSTANDING:
BDS	Conservative	The student should acquire adequate knowledge during this
	Dentistry	period of training. Knowledge of the scientific foundation of
		conservative dentistry and understanding of various
		treatment procedures carried out in conservative dentistry
		with emphasize on biological principal to be followed during
		these treatment procedures and to acquire knowledge of
		various instruments and materials used in restorative
		procedures .They should also be aware of various
		manipulative techniques of restorative material.
		b. SKILLS;
		The students should be able to demonstrate the following
		skills which are necessary for practice in conservative
		dentistry To develop skills in manipulation of various
		materials used in conservative dentistry. To
		develop skills in preparation of various cavities and to
		perform various restorative procedures.
		c. ATTITUDE;
		The student should be able to apply the current knowledge of
		various materials used in dentistry in the interest of patients
		and the community in general. To be aware of recent
		developments in instruments and materials used in
		conservative dentistry and update his/her knowledge by
		attaining various continuing education programmes. Should
		be aware of both benefits and health hazards of various
		restorative materials used in conservative dentistry. Should
		maintain high standard of professional ethics and apply those
		in all aspects of professional life.
		d. INTEGRATION:
		The dental student must be able to identify the healthy and
		diseased state of the teeth, thereby enabling them to better
		understand the diseased state and to plan an ideal treatment
		protocol for the same.
Second Year	Pre clinical	a. KNOWLEDGE
	FICUIIILAI	



& Crown &	i) Adequate knowledge of the scientific foundations on which
Bridge	dentistry is based and good understanding of various relevant
	scientific methods, principles of biological functions, ability to
	evaluate and analyse scientifically various established facts
	and deals.
	ii)Adequate knowledge of the development, structure and
	function of the teeth, mouth and jaws and associated tissues
	both in health and disease and their relationship and effect
	on general state of health and also bearing on physical and
	social well being of the patient.
	iii) Adequate knowledge of clinical disciplines and methods
	which provide a coherent picture of anomalies, lesions and
	diseases of the teeth, mouth and jaws and preventive
	diagnostic and therapeutic aspects of dentistry.
	iv) Adequate clinical experience required for the general
	dental practice.
	<b>v)</b> Adequate knowledge of the constitution, biological
	functions and behaviour of persons in health and sickness as
	well as the influence of the natural and social environment on
	the state of health in so far as it affect dentistry.
	b. ATTITUDE
	A graduate should develop during the training period the
	following attitudes.
	2. Willingness to apply the current knowledge of dentistry in
	the best interest of the patient and community.
	3. Maintain a high standard of professional ethics and
	conduct and apply these in all aspects of professional life.
	4. Seek to improve awareness and provide possible solutions
	for oral health problems and needs throughout the
	community.
	5. Willingness to participate in the CPED programmes to
	update knowledge and professional skill time to time.
	6. Help and participate in the implementation of the national oral health policy.
	c. <b>SKILLS</b>
	A graduate should be able to demonstrate the following skills
	necessary from practice in dentistry.
	necessary noni practice in dentistry.



		<ol> <li>Diagnose and mange various common dental problems encountered in general dental practice keeping in mind the expectations and the right of the society to receive the best possible treatment available wherever possible.</li> <li>Prevent and manage complications if encountered while carrying out various surgical and other procedures.</li> <li>Carry out certain investigative procedures and ability to interpret laboratory findings.</li> <li>Promote oral health and help prevent oral disease where possible.</li> <li>Control pain and anxiety among the patients during dental treatment.</li> <li><b>INTEGRATION</b></li> <li>Integrated knowledge about all the divisions in Prosthodontics (CD,RPD,FPD,IMPLANTS etc)</li> </ol>
		Prosthodolitics (CD, RPD, PPD, IMPLANTS Etc)
Third Year	General	a. KNOWLEDGE and UNDERSTANDING:
BDS	Medicine	At the end of the course the student shall be able to: 1. Describe the etiology, pathogenesis, clinical signs and symptoms and complications of various disease processes 2. Know of the various pre-requisite settings for the various diseases to occur including a knowledge of the various co- morbidities especially lifestyle diseases such as Hypertension, Diabetes Mellitus. 3. Awareness of the oral manifestations of various systemic disorders 4. Knowledge of the medical conditions requiring screening and evaluation prior to dental procedures 5. To be aware of BLS steps in cases of medical emergencies while undergoing dental procedures b. <b>SKILLS:</b> At the end of the course the student shall be able to: 1. Take a proper history from the patient 2. Do a complete general physical examination including build and nourishment 3. Assess the vitals-recording the details of Pulse, recording the BP, temperature, checking capillary blood glucose and



		<ul> <li>oxygen saturation</li> <li>4. Look for cyanosis, clubbing, pallor, icterus, pedal edema, lymphadenopathy, rashes, ecchymosis</li> <li>5. Able to examine the CVS, RS, abdomen and the facial nerve</li> <li>6. Interpret the elicited signs and symptoms of various systemic disease processes</li> <li>7. Interpreting lab reports such as importance of CBC, RFT, ECG, BT, CT, PT, INRetc</li> <li>8. To be trained in simple procedures such as giving intramuscular, intravenous Injection as well as staring an IVline</li> <li>9. To be trained in basic life support</li> <li>10. Writing prescriptions</li> <li>c. ATTITUDE:</li> <li>1. Willingness to apply the current knowledge of dentistry in the best interest of the patient and community</li> <li>2. Seek to improve awareness and provide possible solutions for oral health problems and needs throughout the community</li> <li>d. INTEGRATION:</li> <li>1. From the integrated teaching of other clinical sciences, the student shall be able to describe the various signs and symptoms and interpret the clinical manifestation of disease processes. Horizontal integration can be done in common with basic science departments, and vertical integration can be done with clinical departments. For example, horizontal integration can be the interpretation of lab results with Biochemistry and biopsy reports with Pathology; and vertical integration can be the study of oropharyngeal pathology of along with ENT and oral surgical procedures with General surgery</li> </ul>
Third Year BDS	General Surgery	<ul> <li>KNOWLEDGE AND UNDERSTANDING</li> <li>At the end of the third BDS in General surgery the undergraduate student is expected to</li> <li>1. Know the surgical anatomy , physiology and pathological basis of diseases of head and neck</li> </ul>



		2. Know the basic surgical principles
		<b>3.</b> Know the common surgical conditions of Head & Neck
		<b>4.</b> Know eliciting History and to do Clinical examination and to
		arrive at a Provisional diagnosis
		5. Know about Radiological and blood investigations to arrive
		at adiagnosis
		SKILLS
		<b>1.</b> Know the interpretation of Radiological films of Head and
		Neck
		2. Know the Operative procedures, Post operative
		complications and Post operative management
		<b>3.</b> To differentiate between Benign and Malignant diseases of
		Head & Neck
		<b>4.</b> Know to perform minor surgical procedures such as
		Draining an Abscess and taking a Biopsy
		ATTITUDE
		<b>1.</b> Willingness to apply the current knowledge of dentistry in
		the best interest of the patient and community
		2. Seek to improve awareness and provide possible
		solutions for oral health problems and needs throughout
		the community
		INTEGRATION
		1. By emphasizing on the relevant information and sound
		knowledge of Basic Science, to acquaint the student with
		various diseases, which may require surgical expertise and to
		train the student to analyse the history and be able to do a
		thorough clinical examination of the patient.
Third Year	Oral Pathology	a. KNOWLEDGE AND UNDERSTANDING:
BDS	and Oral	1. Adequate knowledge of the scientific foundations' on
	Microbiology	which dentistry is based and good understanding of various
		relevant scientific methods, principles of biological functions;
		ability to evaluate and analyse' scientifically various
		established facts and data.
		2. Adequate knowledge of the development, structure and
		function of the teeth, mouth and jaws and associated tissues
		both in health and disease and their relationship and effect



- Nagaran
on general state of health and also bearing On physicaland
Social well-being of the patient.
3. Adequate knowledge of clinical disciplines and methods
which provide a coherent picture of anomalies, lesions and
diseases of the teeth, mouth and jaws and preventive
diagnostic and therapeutic aspects of dentistry.
4. Adequate clinical experience required for general dental
practice
5. Adequate knowledge of the constitution, biological
function and behavior of persons in health and sickness as
well as the influence of the natural and social environment on
the state of health in so far as it affect dentistry.
b. SKILLS:
A graduate should be able to demonstrate the following skills
necessary for practice of dentistry.
1. Diagnose and manage various common dental problems
encountered in general dental practice keeping in mind the
expectations and the right of the society to receive the best
possible treatment available wherever possible.
2. Prevent and manage complications if encountered while
carrying outvarious surgical and other procedures.
3. Carry out certain investigative procedures and ability to
interpret laboratory findings.
4. Promote oral health and help prevent oral diseases where
possible.
5. Control pain and anxiety among the patients during dental
treatment.
c. ATTITUDE:
1. Willingness to apply the current knowledge of dentistry in
the best interest of the patient and community.
2. Maintain a high standard of professional ethics and
conduct and apply these in all aspects of professional life.
3. Seek to improve awareness and provide possible solutions
for oral health problems and needs throughout the
community.
4. Willingness to participate in the CPED Programmes to
update knowledge and professional skill from time to time.



	r	
		5. Help and participate in the implementation of the national
		oral health policy.
		d. INTEGRATION:
		The knowledge gained from learning core basic and clinical
		science in medicine and dentistry are applied in the context of
		Oral Pathology for the following purpose:-
		1. To understand the process of disease mechanism and
		consequential outcome.
		2. To interpret radiological and/or laboratory features to
		make reliable pathological diagnosis, and thereby, tomanage
		human health and disease.
		3. In addition by integration of sound basic knowledge into
		clinical practice will enable students to develop and advance
		their skills for the betterment of patient care by applying
		scientific method either for critical appraisal of evidence
		based medicine or to pursue independent research relevant
		to
		medical/dental practice.
Fourth Year	Oral Medicine	a. Knowledge and Understanding :
Fourth Year BDS	Oral Medicine and Radiology	a. Knowledge and Understanding : 1. Adequate knowledge of the scientific foundations on which
		1. Adequate knowledge of the scientific foundations on which
		1. Adequate knowledge of the scientific foundations on which dentistry is based and good understanding of various relevant
		1. Adequate knowledge of the scientific foundations on which dentistry is based and good understanding of various relevant scientific methods, principles of biological functions and
		1. Adequate knowledge of the scientific foundations on which dentistry is based and good understanding of various relevant scientific methods, principles of biological functions and should be able to evaluate and analyse scientifically various
		1. Adequate knowledge of the scientific foundations on which dentistry is based and good understanding of various relevant scientific methods, principles of biological functions and should be able to evaluate and analyse scientifically various established facts and data.
		<ol> <li>Adequate knowledge of the scientific foundations on which dentistry is based and good understanding of various relevant scientific methods, principles of biological functions and should be able to evaluate and analyse scientifically various established facts and data.</li> <li>Adequate knowledge of the development, structure and</li> </ol>
		<ol> <li>Adequate knowledge of the scientific foundations on which dentistry is based and good understanding of various relevant scientific methods, principles of biological functions and should be able to evaluate and analyse scientifically various established facts and data.</li> <li>Adequate knowledge of the development, structure and function of the teeth, mouth and jaws and associated tissues</li> </ol>
		<ol> <li>Adequate knowledge of the scientific foundations on which dentistry is based and good understanding of various relevant scientific methods, principles of biological functions and should be able to evaluate and analyse scientifically various established facts and data.</li> <li>Adequate knowledge of the development, structure and function of the teeth, mouth and jaws and associated tissues both in health and disease and their relationship and effect</li> </ol>
		<ol> <li>Adequate knowledge of the scientific foundations on which dentistry is based and good understanding of various relevant scientific methods, principles of biological functions and should be able to evaluate and analyse scientifically various established facts and data.</li> <li>Adequate knowledge of the development, structure and function of the teeth, mouth and jaws and associated tissues both in health and disease and their relationship and effect on general-state of health and also the bearing on physical</li> </ol>
		<ol> <li>Adequate knowledge of the scientific foundations on which dentistry is based and good understanding of various relevant scientific methods, principles of biological functions and should be able to evaluate and analyse scientifically various established facts and data.</li> <li>Adequate knowledge of the development, structure and function of the teeth, mouth and jaws and associated tissues both in health and disease and their relationship and effect on general-state of health and also the bearing on physical and social well-being of the patient.</li> </ol>
		<ol> <li>Adequate knowledge of the scientific foundations on which dentistry is based and good understanding of various relevant scientific methods, principles of biological functions and should be able to evaluate and analyse scientifically various established facts and data.</li> <li>Adequate knowledge of the development, structure and function of the teeth, mouth and jaws and associated tissues both in health and disease and their relationship and effect on general-state of health and also the bearing on physical and social well-being of the patient.</li> <li>Adequate knowledge of clinical disciplines and methods,</li> </ol>
		<ol> <li>Adequate knowledge of the scientific foundations on which dentistry is based and good understanding of various relevant scientific methods, principles of biological functions and should be able to evaluate and analyse scientifically various established facts and data.</li> <li>Adequate knowledge of the development, structure and function of the teeth, mouth and jaws and associated tissues both in health and disease and their relationship and effect on general-state of health and also the bearing on physical and social well-being of the patient.</li> <li>Adequate knowledge of clinical disciplines and methods, which provide a coherent picture of anomalies, lesions and</li> </ol>
		<ol> <li>Adequate knowledge of the scientific foundations on which dentistry is based and good understanding of various relevant scientific methods, principles of biological functions and should be able to evaluate and analyse scientifically various established facts and data.</li> <li>Adequate knowledge of the development, structure and function of the teeth, mouth and jaws and associated tissues both in health and disease and their relationship and effect on general-state of health and also the bearing on physical and social well-being of the patient.</li> <li>Adequate knowledge of clinical disciplines and methods, which provide a coherent picture of anomalies, lesions and diseases of the teeth, mouth and jaws and preventive,</li> </ol>
		<ol> <li>Adequate knowledge of the scientific foundations on which dentistry is based and good understanding of various relevant scientific methods, principles of biological functions and should be able to evaluate and analyse scientifically various established facts and data.</li> <li>Adequate knowledge of the development, structure and function of the teeth, mouth and jaws and associated tissues both in health and disease and their relationship and effect on general-state of health and also the bearing on physical and social well-being of the patient.</li> <li>Adequate knowledge of clinical disciplines and methods, which provide a coherent picture of anomalies, lesions and diseases of the teeth, mouth and jaws and preventive, diagnostic and therapeutic aspects of dentistry.</li> </ol>



of persons in health and sickness as well as the influence of the natural and social environment on the state of health so far as it affects dentistry.
b. Skills :
1. Able to diagnose and manage various common dental
problems encountered in general dental practice, keeping in mind the expectations and the right of the society to receive
the best possible treatmentavailable wherever possible.
2. Acquire skill to prevent and manage complications if
encountered while carrying out various dental surgical and
other procedures. Possess skill to carry out required
investigative procedures including clinical and
radiological investigations and ability to interpret laboratory
findings.
3. Promote oral health and help to prevent oral diseases
wherever possible.
4. Accurate planning of treatment
5. Competent in control of pain and anxiety during dental
treatment.
c. Attitude:
A graduate should develop during the training period the
following attitudes.
1.Willing to apply current knowledge of dentistry in the best
interest of the patients and the community.
2. Maintain a high standard of professional ethics and conduct
and apply these in all aspects of professional life.
3. Seek to improve awareness and provide possible solutions
for oral health problems and needs throughout the
community.
4. Willingness to participate in the continuing education
programmes to update knowledge and professional skills
from time to time.
<b>5.</b> To help and to participate in the implementation of national
health programmes.
d. Integration:
1. From the integrated teaching, the student shall be able to
describe the various signs and symptoms and interpret the



		clinical manifestation of disease processes.
		<b>2.</b> Horizontal integration can be done in common with basic
		science departments, and vertical integration can be done
		with clinical departments
Fourth Year	Pedodontics	a. Knowledge and understanding:
BDS	and	1. Adequate knowledge of the scientific foundations' on
	Preventive	which dentistry is based and good understanding ofvarious
	Dentistry	relevant scientific methods, principles of biological functions;
		ability to evaluate and analyze scientifically various
		established facts and data.
		2. Adequate knowledge of the development, structure and
		function of the teeth, mouth and Jaws and associated tissues
		both in health and disease and their relationship and effect
		on general state of health and also bearing on physical and
		social well being of the patient.
		3. Adequate knowledge of clinical disciplines and methods
		which provide a coherent picture of anomalies, lesions and
		diseases of the teeth, mouth and jaws and preventive
		diagnostic and therapeutic aspects of dentistry.
		4. Adequate clinical experience required for general dental
		practice
		5. Adequate knowledge of the constitution, biological
		function and behaviour of persons in health and sickness as
		well as the influence of the natural and social environment on
		the state of health in so far as it affect dentistry.
		b. Skills:
		A graduate should be able to demonstrate the following skills
		necessary for practice of dentistry.
		1. Diagnose and manage various common dental problems
		encountered in general dental practice keeping in mind the
		expectations and the right of' the society to receive the best
		possible treatment available wherever possible.
		2. Prevent and manage complications if encountered while
		carrying out various surgical and other procedures.
		3. Carry out certain investigative procedures and ability to
		interpret laboratory findings.



	4	<ol> <li>Promote oral health and help prevent oral diseases where</li> </ol>
	a l	possible.
	Ľ.	5.Control pain and anxiety among the patients during dental
	t	reatment.
	C	c. Attitude:
	ŀ	A graduate should develop during the training period the
	f	ollowing attitudes.
	1	I. Willingness to apply the current knowledge of dentistry in
	t	he best interest of the patient and community.
	2	2. Maintain a high standard of professional ethics and
	C	conduct and apply these in all aspects of professional life.
	3	3. Seek to improve awareness and provide possible solutions
	f	or oral health problems and needs throughout the
	C	community.
		<ol> <li>Willingness to participate in the CPED Programmes to</li> </ol>
		update knowledge and professional skill from time totime.
		5. Help and participate in the implementation of the national
		oral health policy
		d. Integration:
		L. A graduate should have good knowledge and should be
		able to apply the different concepts and manage the patient
	ā	as a whole.
		-
	thodontics	b. KNOWLEDGE:
BDS	and entofacial	1. Demonstrate understanding of basic sciences
	rtopaedics	relevant to speciality;
	•	2. Describe aetiology, pathophysiology, principles of
		diagnosis and management of common problems
		within the speciality in adults and children;
		3. Identify social, economic, environmental and
		emotional determinants in a given case and take them into accountfor planned treatment;
		4. Recognise conditions that may be outside the area
		of speciality or competence and to refer them to the
		concerned specialist;
		5. Knowledge by self study and by attending courses,
		conferences and seminars pertaining to speciality;



	6. Undertake audit, use information technology and
	carry out research in both basic and clinical with the
	aim of publishing or presenting the work at various
	scientific gathering.
	b. SKILLS:
	1. take a proper clinical history, examine the patient,
	perform essential diagnostic procedures and order
	relevant tests and interpret them to come to a
	reasonable diagnosis about the condition;
	<ol><li>acquire adequate skills and competence in</li></ol>
	performing various procedures as required in the
	speciality.
	c. ATTITUDE:
	HUMAN VALUES, ETHICAL PRACTICE AND
	COMMUNICATION ABILITIES.
	1. adopt ethical principles in all aspects of practice;
	2. foster professional honesty and integrity;
	3. deliver patient care irrespective of social status,
	caste, creed, or religion of the patient;
4. 0	develop communication skills, to explain various options
ava	ilable and obtain a true informed consent from the
pat	ient;
5. g	provide leadership and get the best out of his team in a
cor	ngenial working atmosphere;
6. a	apply high moral and ethical standards while carrying out
	nan or animal research;
7.1	be humble and accept the limitations in his knowledge and
	l and to ask for help from colleagues whenneeded;
	espect patient's rights and privileges including patient's
	nt to information and right to seek a second opinion
	NTEGRATION:
	Students should have a holistic understanding of each of
	pathological situation and be able to frame a
	nprehensive treatment plan and deliver treatment to the
	itations of what she/ he is trained and efficient and at the
	ne time refer to the concerned specialists thereafter for
	nion / further management



Fourth Year BDS	Periodontology	<ul> <li>a. Knowledge and understanding:</li> <li>To have adequate knowledge and understanding of the basic periodontal tissues, etiology, pathophysiology, diagnosis and treatment planning for various periodontal disease/ problem.</li> <li>b. Skill:</li> <li>To chart a proper clinical history after thorough examination of the patient, able to perform diagnostic procedure; able to interpret laboratory investigation; arrive at a provisional / definitive diagnosis regarding the periodontal problem in question.</li> <li>c. Attitude:</li> <li>To develop the right attitude to store his knowledge and the willingness to learn newer concept so as to keep pace with current technology and development; also to seek opinion from an allied Medical Dental specialist as and when required.</li> <li>d. Integration:</li> <li>From the integrated teaching of other clinical sciences, the students shall be able to describe the various signs, and symptoms and interpret the clinical manifestations of disease processes.</li> </ul>
Fourth Year BDS	Prosthodontics And Crown And Bridge	<ul> <li>a. KNOWLEDGE:</li> <li>1. Adequate knowledge of the scientific foundations on which dentistry is based and good understanding of various relevant scientific methods, principles of biological functions, ability to evaluate and analyze scientifically various established facts and deals.</li> <li>2. Adequate knowledge of the development, structure and function of the teeth, mouth and jaws and associated tissues both in health and disease and their relationship and effect on general state of health and also bearing on physical and social well being of the patient</li> <li>3. Adequate knowledge of clinical disciplines and methods which provide a coherent picture of anomalies, lesions and diseases of the teeth, mouth and jaws and preventive</li> </ul>



	diagnostic and therapeutic aspects of dentistry.
	4. Adequate clinical experience required for the general
	dental practice.
	5. Adequate knowledge of the constitution, biological
	functions and behavior of persons in health and sickness as
	well as the influence of the natural and social environment on
	the state of health in so far as it affects dentistry.
	b. ATTITUDE:
	1. During the training period, a graduate should develop the
	following attitudes.
	2. Willingness to apply the current knowledge of dentistry in
	the best interest of the patient and community.
	3. Maintain a high standard of professional ethics and
	conduct and apply these in all aspects of professional life.
	4. Seek to improve awareness and provide possible solutions
	for oral health problems and needs throughoutthe
	community.
	5. Willingness to participate in the CPED programmes to
	update knowledge and professional skill time to time.
	6. Help and participate in the implementation of the National
	Oral Health Policy.
	c. SKILLS:
	A graduate should be able to demonstrate the following skills
	necessary for practice in dentistry.
	1. Diagnose and mange various common dental problems
	encountered in general dental practice keeping in mind the
	expectations and the right of the society to receive the best
	possible treatment available wherever possible.
	2. Prevent and manage complications if encountered while
	carrying out various surgical and other procedures.
	3. Carry out certain investigative procedures and ability to
	interpret laboratory findings.
	4. Promote oral health and help prevent oral disease where
	possible.
	5. Control pain and anxiety among the patients during dental
	treatment.
	d. INTEGRATION:



	Integrated knowledge about all the divisions in
	Prosthodontics (CD,RPD,FPD,IMPLANTS etc)
servative	a. KNOWLEDGE AND UNDERSTANDING:
	The graduate should acquire the following during the period
dodontics	of training.
	1. Adequate knowledge and understanding of Etiology,
	Diagnosis and Treatment procedures.
	2. Adequate knowledge of the scientific foundations on which
	dentistry is based and good understanding of various relevant
	scientific methods, principles of biological functions and
	should be able to evaluate and analyze scientifically various
	established facts and data.
	3. Adequate knowledge of the development, structure and
	function of the teeth, mouth and jaws and associated tissues
	both in health and disease and their relationship and effect
	on general-state of health and also the bearing on physical
	and social well-being of the patient.
	4. Adequate knowledge of clinical disciplines and methods,
	which provide a coherent picture of anomalies, lesions and
	diseases of the teeth, mouth and jaws and preventive,
	diagnostic and therapeutic aspects of dentistry.
	<ol> <li>Adequate clinical experience required for general dental practice.</li> </ol>
	6. Adequate knowledge of biological function and behavior of
	persons in health and sickness as well as the influence of the
	natural and social environment on the state of health so far as
	it affects dentistry.
	b. SKILLS:
	1. A graduate should be able to demonstrate the following
	skills necessary for practice of dentistry. Able to diagnose and
	manage various common dental problems encountered in
	general dental practice, keeping in mind the expectations and
	the right of the society to receive the best possible
	treatment available wherever possible.
	2. Acquire skill to prevent and manage complications if
	encountered while carrying out various dental surgical and
	servative itistry And dodontics



		other procedures.
		3. Possess skill to carry out required investigative procedures
		and ability to interpret laboratory findings.
		4. Promote oral health and help to prevent oral diseases
		wherever possible.
		5. Competent in control of pain and anxiety during dental
		treatment.
		c. ATTITUDE:
		A graduate should develop during the training period the
		following attitudes.
		1. Have empathy for the patient and do the best possible as
		situation demands
		2. Willing to apply current knowledge of dentistry in the best
		interest of the patients and the community.
		3. Maintain a high standard of professional ethics and
		conduct and apply these in all aspects of professional life.
		4. Seek to improve awareness and provide possible solutions
		for oral health problems and needs throughout the
		community.
		5. Willingness to participate in the continuing education
		programmes to update knowledge and professional skills
		from time to time.
		6. To help and to participate in the implementation of
		national health programmes.
		d. INTEGRATION:
		1. At the conclusion of the course the student should be able
		to diagnose and treat the disease efficiently.
		2. Should integrate interdisciplinary approach and
		management.
Fourth Year	Oral and	a. Knowledge and Understanding:
BDS	Maxillofacial	At the end of the course and clinical training the graduate is
	Surgery	expected to -
		<b>1.</b> Apply the knowledge gained in the related medical subjects
		like pathology, Microbiology and general medicine in the
		management of patients with oral surgical problems
		<b>2.</b> Diagnose, manage and treat (understand the principles of



treatment) patients with oral surgical problems.
<b>3.</b> Gain Knowledge of a range of surgical treatments.
<b>4.</b> Be able to decide the requirement of a patient to have oral
surgical specialist opinion or treatment.
5. Understand the principles of in-patient management.
6. Understand the management of major oral surgical
procedures and principles involved in patient management.
<b>7.</b> Know the ethical issues and have communication ability.
b. Skills:
<b>1.</b> A graduate should have acquired the skill to examine any
patient with an oral surgical problem in an orderly manner, be
able to understand requisition of various clinical and
laboratory investigations and is capable of formulating
differential diagnosis.
2. Should be competent in the extraction of teeth under both
local and general anaesthesia.
3. Should be able to carry out certain minor oral surgical
procedures under LA like frenectomy, alveolar procedures &
biopsy etc.
4. Ability to assess, prevent and manage various
complications during and after surgery.
5. Able to provide/primary care and manage medical
emergencies in the dental office.
6. Understand the management of major oral surgical
problems and principles involved, in inpatient management.
c. Attitude:
A graduate should develop during the training period the
following attitudes
1. Willingness to apply the current knowledge of dentistry in
the best interest of the patient and community.
2. Maintain a high standard of professional ethics and
conduct and apply these in all aspects of professional life.
3. Seek to improve awareness and provide possible
solutions for oral health problems and needs throughout
the community.
4. Willingness to participate in the CDE programmes to
update knowledge and professional skill from time to time



		5. Help and participate in the implementation of the national
		oral health policy.
		d. Integration:
		Horizontal integration - Provision of learning within the
		structure where individual departments/subject areas
		contribute to the development and delivery of learning in a
		meaningful, holistic manner. Links are made between the
		different subject areas and that learning is enriched by the
		connections and interrelationships being made explicit by this
		process.
		Vertical integration - combination of basic and clinical
		sciences in such a way that the traditional divide between
		preclinical and clinical studies are broken down. Basic science
		is represented explicitly in the curriculum within the clinical
		environments during all the years of undergraduate education
		and beyond into postgraduate training and continuing
		professional development.
Fourth Year	Public Health	a. KNOWLEDGE:
Fourth Year BDS	Public Health Dentistry	a. <b>KNOWLEDGE:</b> Apply basic sciences knowledge regarding etiology, diagnosis
		Apply basic sciences knowledge regarding etiology, diagnosis
		Apply basic sciences knowledge regarding etiology, diagnosis and management of all the oral conditions at the individual
		Apply basic sciences knowledge regarding etiology, diagnosis and management of all the oral conditions at the individual and community
		Apply basic sciences knowledge regarding etiology, diagnosis and management of all the oral conditions at the individual and community level Identify social, economic, environmental and emotional
		Apply basic sciences knowledge regarding etiology, diagnosis and management of all the oral conditions at the individual and community level Identify social, economic, environmental and emotional determinants in a given individual patient or a community for
		Apply basic sciences knowledge regarding etiology, diagnosis and management of all the oral conditions at the individual and community level Identify social, economic, environmental and emotional determinants in a given individual patient or a community for the purpose of planning and execution of community oral
		Apply basic sciences knowledge regarding etiology, diagnosis and management of all the oral conditions at the individual and community level Identify social, economic, environmental and emotional determinants in a given individual patient or a community for the purpose of planning and execution of community oral health programme. Ability to conduct oral health surveys in
		Apply basic sciences knowledge regarding etiology, diagnosis and management of all the oral conditions at the individual and community level Identify social, economic, environmental and emotional determinants in a given individual patient or a community for the purpose of planning and execution of community oral health programme. Ability to conduct oral health surveys in order to identify all the oral health problems affecting the
		Apply basic sciences knowledge regarding etiology, diagnosis and management of all the oral conditions at the individual and community level Identify social, economic, environmental and emotional determinants in a given individual patient or a community for the purpose of planning and execution of community oral health programme. Ability to conduct oral health surveys in order to identify all the oral health problems affecting the community and find solutions using multi-disciplinary
		Apply basic sciences knowledge regarding etiology, diagnosis and management of all the oral conditions at the individual and community level Identify social, economic, environmental and emotional determinants in a given individual patient or a community for the purpose of planning and execution of community oral health programme. Ability to conduct oral health surveys in order to identify all the oral health problems affecting the community and find solutions using multi-disciplinary approach. Ability to act as a consultant in Community Oral
		Apply basic sciences knowledge regarding etiology, diagnosis and management of all the oral conditions at the individual and community level Identify social, economic, environmental and emotional determinants in a given individual patient or a community for the purpose of planning and execution of community oral health programme. Ability to conduct oral health surveys in order to identify all the oral health problems affecting the community and find solutions using multi-disciplinary approach. Ability to act as a consultant in Community Oral Health and take part in research (both basic and clinical),
		Apply basic sciences knowledge regarding etiology, diagnosis and management of all the oral conditions at the individual and community level Identify social, economic, environmental and emotional determinants in a given individual patient or a community for the purpose of planning and execution of community oral health programme. Ability to conduct oral health surveys in order to identify all the oral health problems affecting the community and find solutions using multi-disciplinary approach. Ability to act as a consultant in Community Oral Health and take part in research (both basic and clinical), present and publish the outcome at various scientific
		Apply basic sciences knowledge regarding etiology, diagnosis and management of all the oral conditions at the individual and community level Identify social, economic, environmental and emotional determinants in a given individual patient or a community for the purpose of planning and execution of community oral health programme. Ability to conduct oral health surveys in order to identify all the oral health problems affecting the community and find solutions using multi-disciplinary approach. Ability to act as a consultant in Community Oral Health and take part in research (both basic and clinical), present and publish the outcome at various scientific conferences and journals, both national and international.
		Apply basic sciences knowledge regarding etiology, diagnosis and management of all the oral conditions at the individual and community level Identify social, economic, environmental and emotional determinants in a given individual patient or a community for the purpose of planning and execution of community oral health programme. Ability to conduct oral health surveys in order to identify all the oral health problems affecting the community and find solutions using multi-disciplinary approach. Ability to act as a consultant in Community Oral Health and take part in research (both basic and clinical), present and publish the outcome at various scientific conferences and journals, both national and international. <b>b. SKILLS:</b>



<u> </u>	
	national level of all conditions related to oral health to arrive at community diagnosis. Plan and perform all necessary treatment , prevention, and promotion of Oral Health at the individual and community level. Plan appropriate Community Oral Health Programme, conduct the programme and evaluate, at the community level. Ability to make use of
	knowledge of epidemiology to identify causes and plan appropriate preventive and control measures. Develop
	appropriate person power at various levels and their effective utilization.
	Conduct survey and use appropriate methods to impart Oral Health Education Develop ways of helping the community towards easy payment plan, followed by evaluation of their oral health care needs. Develop the planning, implementation, evaluation and administrative skills to carry out successful Community oral Health programmes <b>c. ATTITUDE:</b> Adopt ethical principles in all aspects of Community Oral Health activities. To apply ethical and moral standards while carrying out epidemiological research. Develop
	communication skills, in particular to explain the causes and prevention of oral health diseases to the patient. Be humble and accept the limitations in his knowledge and skill and to ask
	for help from colleagues when needed and promote teamwork approach.
	Respect patient's rights and privileges including patient's right to information and right to seek a second opinion <b>d. INTEGRATION:</b>
	At the conclusions of the course the student should be able to communicate the needs of the community efficiently, inform the society of all the recent methodologies in preventing oral disease.